

MDT RESOURCES SECTION CONTACTS

Section Supervisor

Bill Semmens (406) 444-7227

bsemmens@mt.gov

Missoula District Biologist

Joe Weigand (406) 444-9205 joweigand@mt.gov

Butte District Biologist

Deb Wambach (406) 444-0461 dwambach@mt.gov

Great Falls District Biologist

Paul Sturm (406) 444-9438 psturm@mt.gov

Glendive District Biologist

Larry Sickerson (406) 444-0462 Isickerson@mt.gov

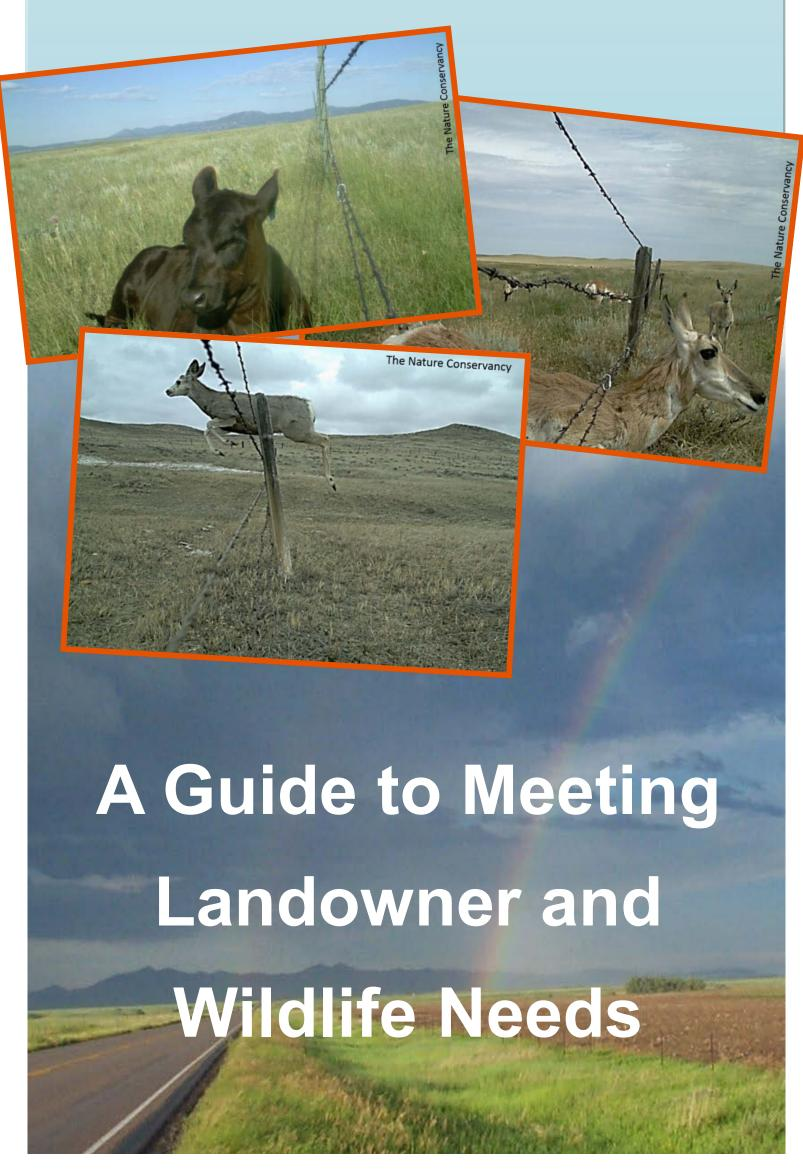
Billings District Biologist

Susan Lenard (406) 444-0845 slenard@mt.gov

MDT attempts to provide accommodations for any known disability that may interfere with a person participating in any service, program, or activity of the department. Alternative accessible formats of this information will be provided upon request. For further information, call (406) 444-3423, TTY (800) 335-7592, or the Montana Relay at 711.

This document is printed at state expense. Information on the cost of producing this publication may be obtained by contacting the Department of Administration.

Wildlife Friendly Fence





Wildlife Friendly Fence

BENEFITS:

- * Allows wildlife movement while containing domestic livestock.
- * Reduces wildlife damage to fences, thus reducing fence maintenance needs.
- * Designed to reduce the number of injuries and deaths to wildlife.
- * Can reduce the number of animal/vehicle collisions by reducing:
 - the chance of wildlife being trapped in the right-of-way (ROW).
 - the time animals spend in the ROW.
- * Maintains habitat connectivity for wildlife.
- Smooth wire can reduce entanglement and injury to wildlife.



FEATURES:

- * Maximum height of top wire = 42 inches
- * 12-inch spacing between the top two wires to reduce the chance of wildlife getting their legs entangled when jumping the fence
- * 12 to 18-inch bottom wire height allows for wildlife (antelope and young-of-the-year) passage under the fence

In contrast, traditional Right-of-Way fence design (5-wire, 6-wire, woven wire, etc.)

- Impedes wildlife movements to and from winter/summer ranges, essential forage, and water
- * Can cause injuries or fatalities during attempts by wildlife to cross over or under the fence
- * Increases the likelihood of wildlife damaging the fence, which increases maintenance costs

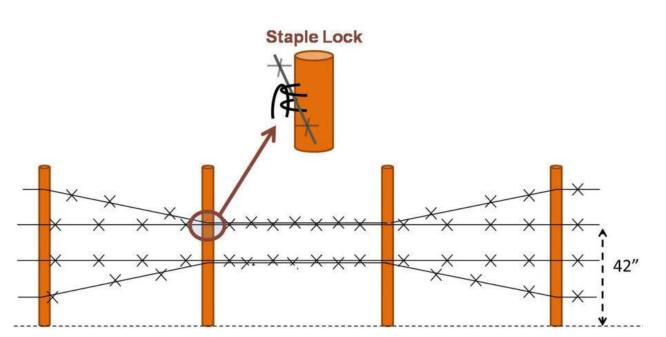


Montana is nationally known for its deer, elk, antelope, moose, bighorn sheep, bears, and bison. Wildlife related recreation brings millions of dollars into Montana's economy annually. However, no one enjoys seeing wildlife struggling while entangled in a fence or hanging dead from a fence. Poorly designed fence can trap animals, separate young animals from their mothers, and block animals from following migration routes and to areas of better forage and protection.



Fences that are built too high and/or have narrow spacing between the wires can entangle wildlife. Bottom wires that are too low for wildlife to crawl under impede movement and separate young from their mothers. Woven wire fence acts as a barrier to young animals and antelope, which prefer to crawl under fences.

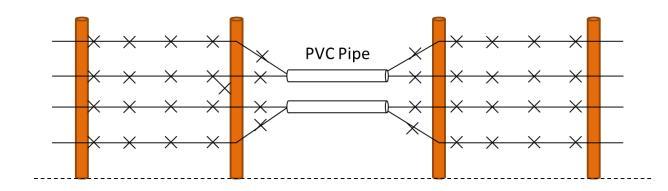
Modifications can be permanent or seasonal (when livestock are not present)



Wildlife Friendly:

Carabiners and zip-ties are also simple alternatives for securing wires together





Secure top, bottom, or both wires to the next upper or lower wire to allow wildlife passage

Modifications can be made to make traditional ROW fence



Install gates in ROW fence and leave gates open when livestock are not present



Simple fence alterations allow for wildlife passage

Note: 2 lower fence strands connected with carabiners to allow antelope to
crawl under the fence.

Wildlife Friendly Fence Designs:

The type of wildlife, land-use, and/or domestic livestock present should be considered prior to selecting a wildlife friendly fence design. Wildlife friendly fence is recommended to be installed across from each other on both sides of the highway.

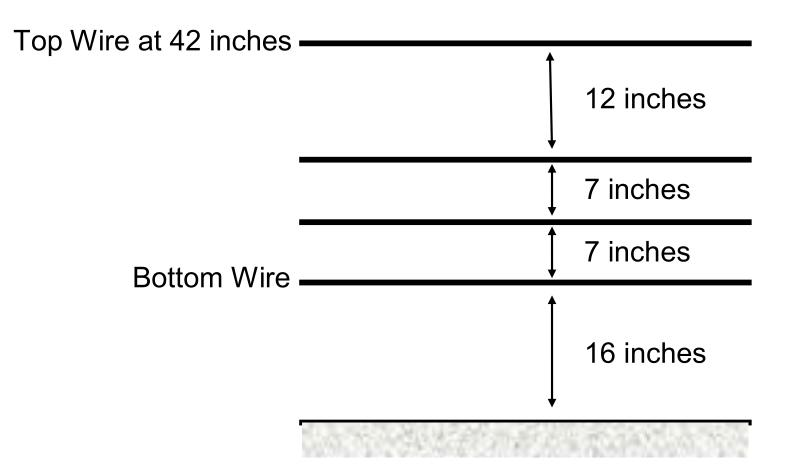
Wildlife friendly fence can be :

installed for the entire property

OR

* installed in shorter sections within other fence types along the property boundary.

MDT WIRE SPACING OPTIONS:

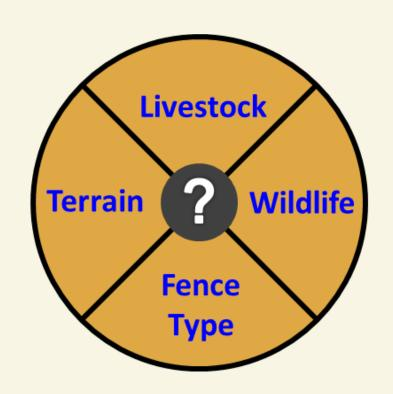


Top Wire at 42 inches	<u> </u>	
		12 inches
Bottom Wire	1	9 inches
		9 inches
		12 inches
		The second second

(16 - 18 inch bottom wire height is recommended in areas with antelope)

Wire can be smooth, barbed, or a combination of both. Please discuss wire options with MDT Right of Way personnel (MDT Detailed Drawing: 607-01) or an MDT District Biologist.

Common questions about wildlife friendly fence:



- * Will wildlife friendly fence serve my needs?
- * What design will work with cattle, sheep, horse, etc.?
- * What designs are there for varying topography; steep hillsides, gullies, level terrain?
- * What wildlife species are present in my area?
- * What are the daily, seasonal, or regional wildlife movements in my area?

MDT's District Biologists and Resources Section Supervisor are available to assist you with the wildlife friendly fence design that works best for your needs.