
Comprehensive Highway Safety Plan Update Emphasis Area Discussion 2014 Transportation Safety Summit

#### presented to Summit Participants

presented by Audrey Wennink and Joe Fish



October 15, 2014



#### **Emphasis Area Discussion Objectives**

- » Define Strategies
  - Broad enough to be valid over multiple years
  - May have multiple action steps
  - Can be specific to overlapping issue areas
  - Should be data driven
  - Consider which person/agency can take on strategy leadership
- Which emphasis area team you want to be on moving forward?
- » Who should be on emphasis area teams who are not here today?



# Strategy Development – Examples from Previous CHSP

- » Primary Safety Belt Law
  - Provide technical and informational support on primary safety belt law
- » Impaired Driving
  - Expand DUI courts
- » High Crash Corridors and Locations
  - Conduct sign evaluation



#### **Integrate Measurement into Program Development**

- » Define objectives
- » Define target population
- » Define what will be evaluated
- » Define data collection methods
- » Determine how data will be analyzed

Source: Demonstrating Your Program's Worth: A Primer on Evaluation for Programs to Prevent Unintentional Injury, National Center for Injury Prevention and Control, Centers for Disease Control, 2000

Learning what <u>isn't</u> working is just as valuable and learning what <u>is</u> working



#### **Emphasis Area Discussion Groups**

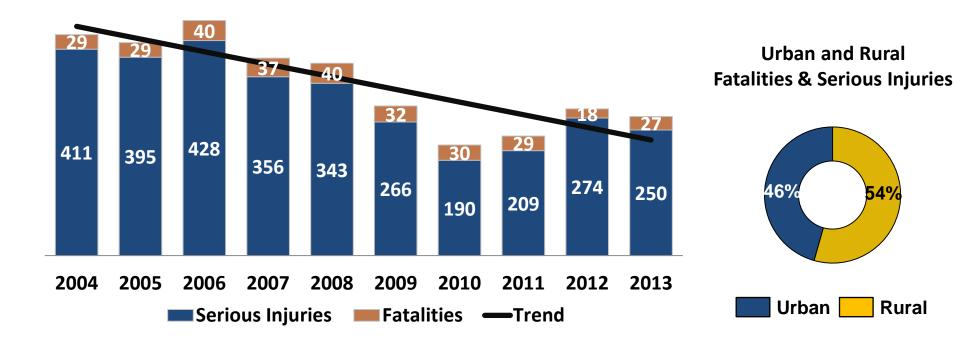
- > 1: Intersections and Roadway Departure
- » 2: Occupant Protection
- » 3: Impaired Driving
- » 4. Distracted Driving



#### Discussion Group 1: Intersections and Roadway Departure Crashes



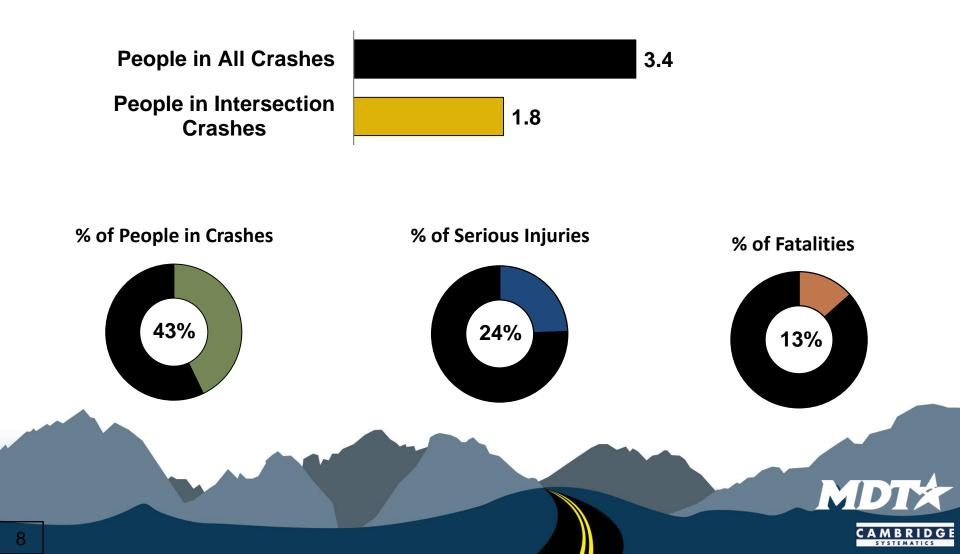
- Problem Overview (2004 through 2013) -



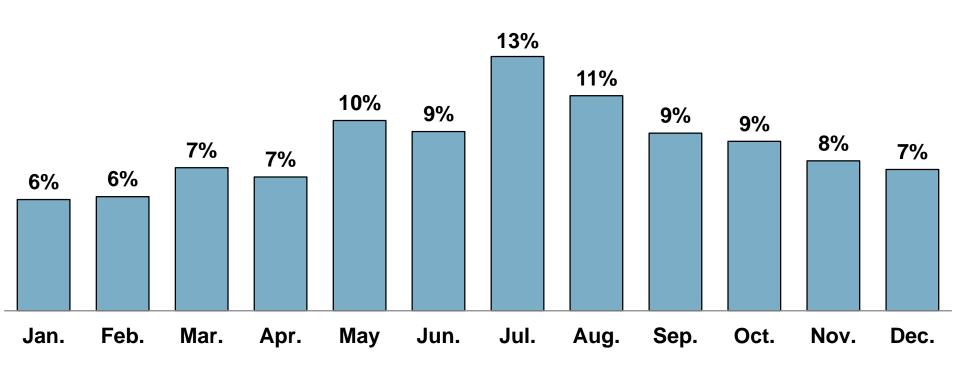


- Crash Severity -

Fatalities & Serious Injuries per 100 Persons

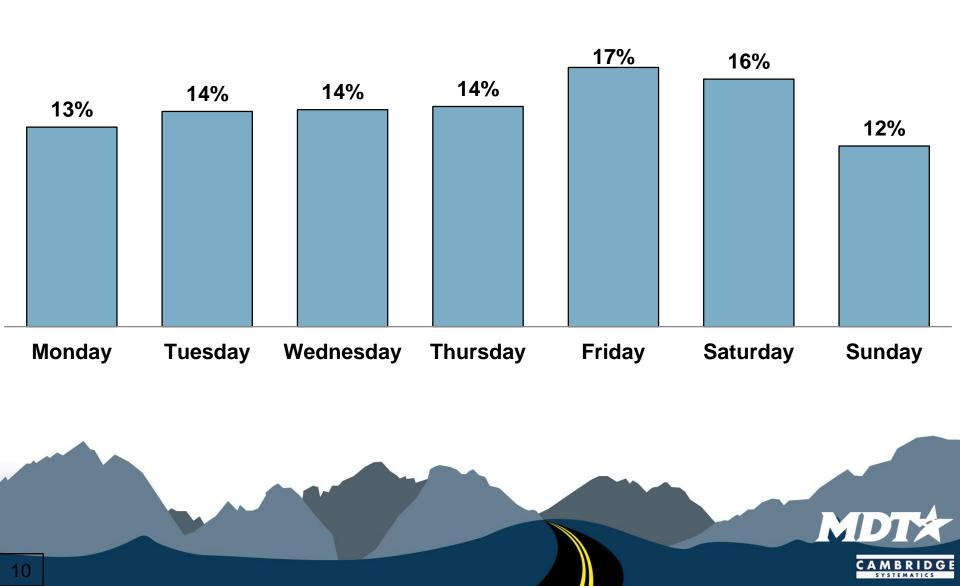


- Fatalities and Serious Injuries by Month -

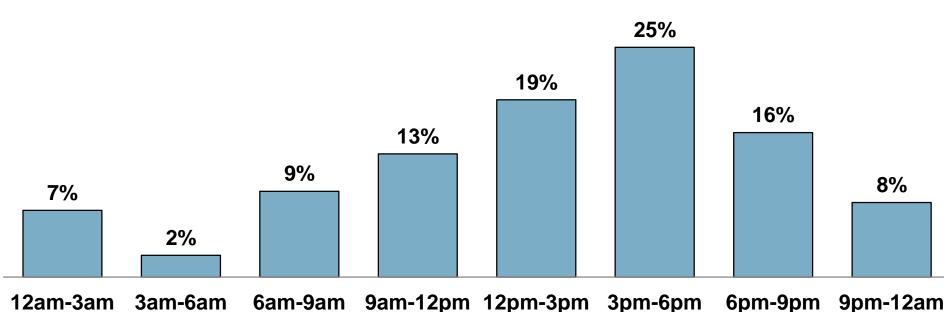


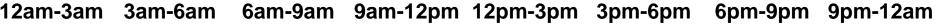


- Fatalities and Serious Injuries by Day of Week -



- Fatalities and Serious Injuries by Time of Day -





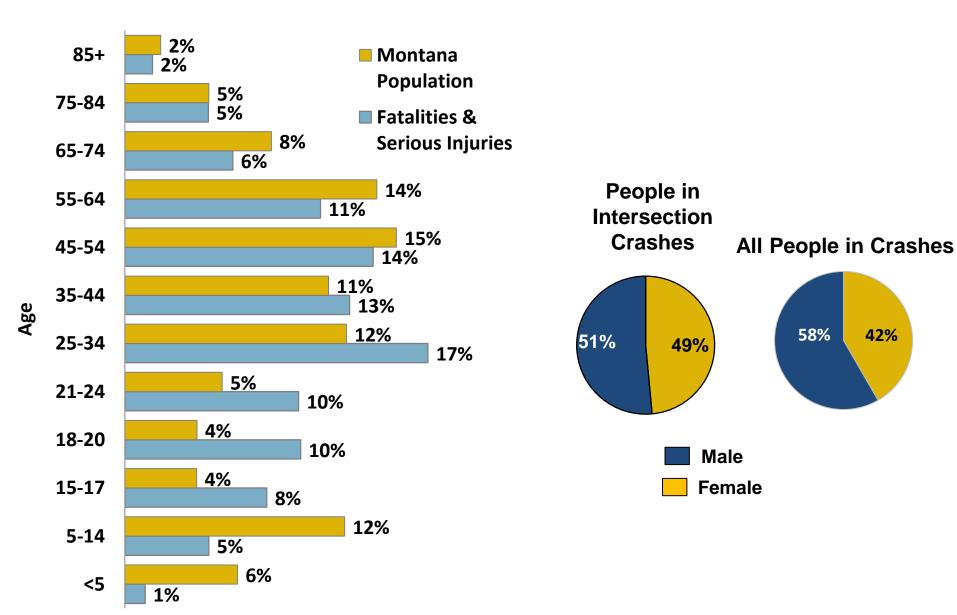


- Fatalities and Serious Injuries by Time of Day and Day of Week -

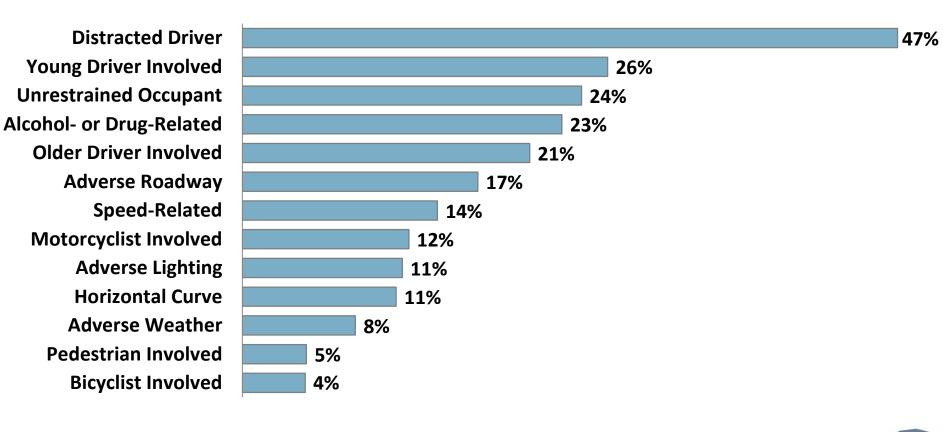
Time of Day	Monday	Tuesday	Wednesday	Thursday	Friday	Saturday	Sunday
12am-3am	17	19	21	20	29	78	64
3am-6am	6	6	12	15	10	13	19
6am-9am	53	58	66	56	39	19	28
9am-12pm	68	73	70	54	68	74	51
12pm-3pm	80	76	94	113	131	102	63
3pm-6pm	130	155	91	130	158	101	89
6pm-9pm	66	70	93	68	83	102	55
9pm-12am	25	23	37	35	60	63	34



- Fatalities and Serious Injuries by Age and Gender -

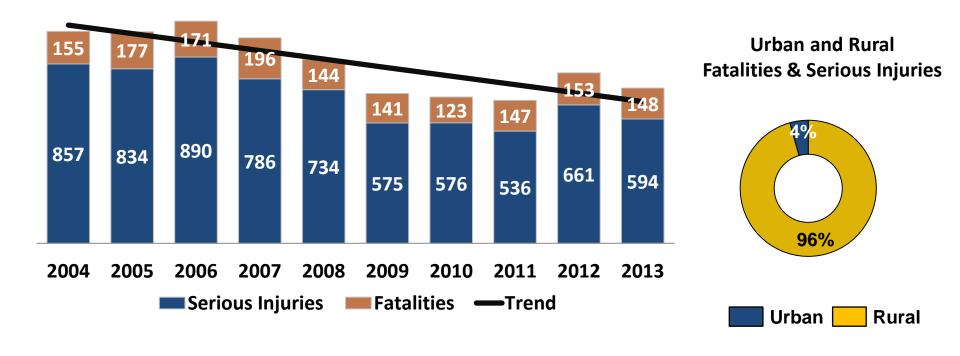


- Fatalities and Serious Injuries by Top Behavioral and Environmental Risk Factors -



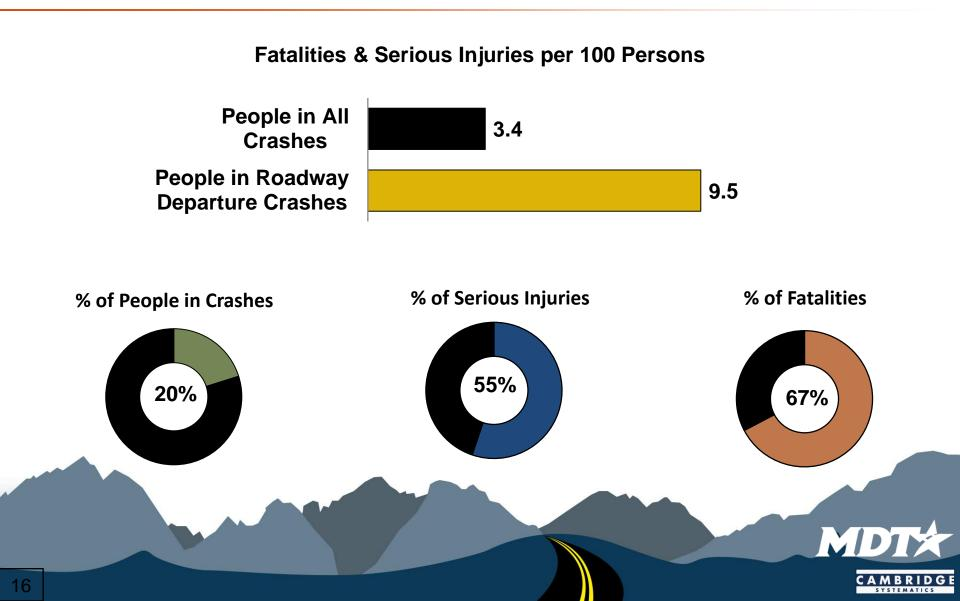


- Problem Overview (2004 through 2013) -

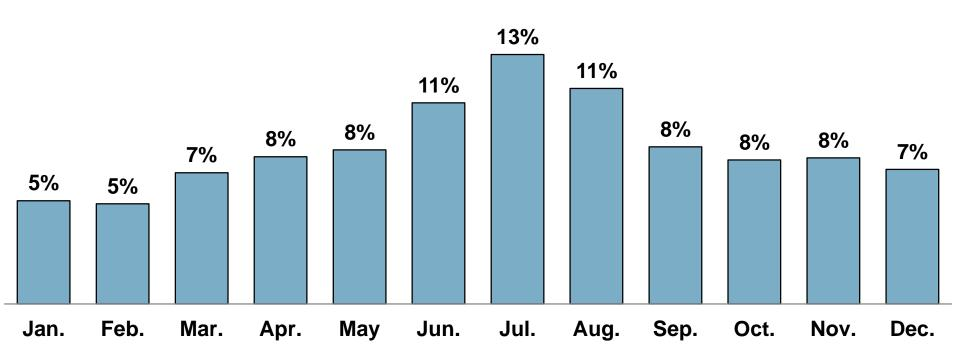




#### Roadway Departure Crashes - Crash Severity -

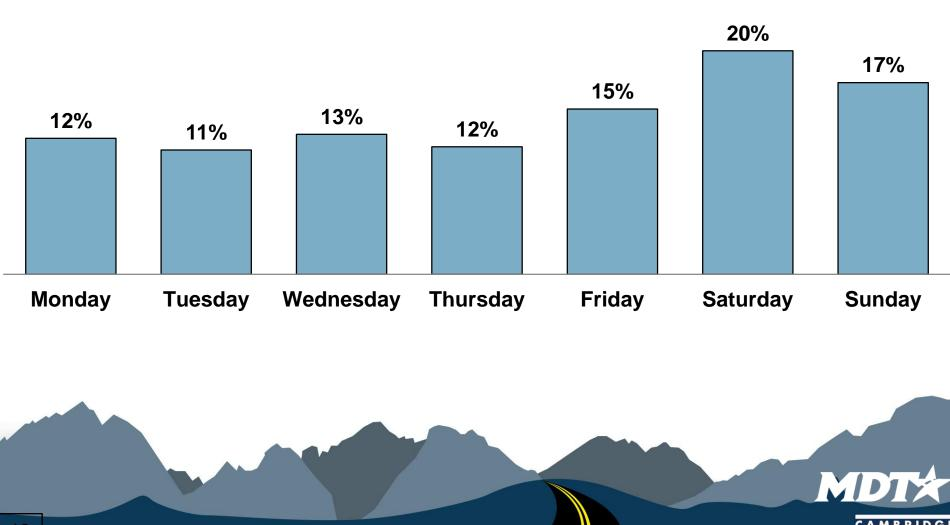


- Fatalities and Serious Injuries by Month -

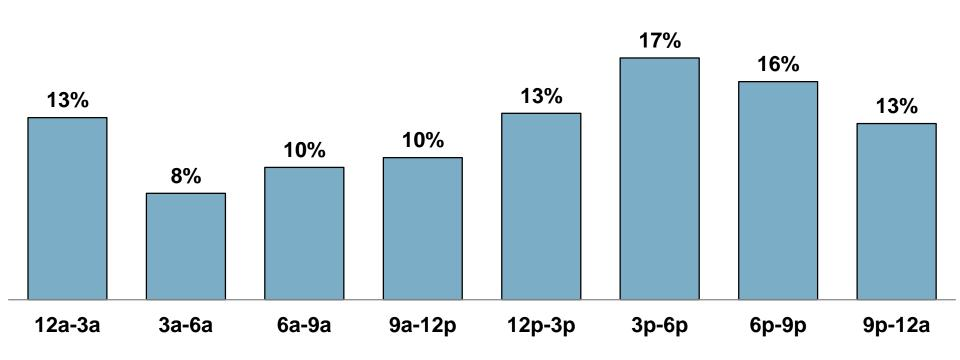




- Fatalities and Serious Injuries by Day of Week -



- Fatalities and Serious Injuries by Time of Day -



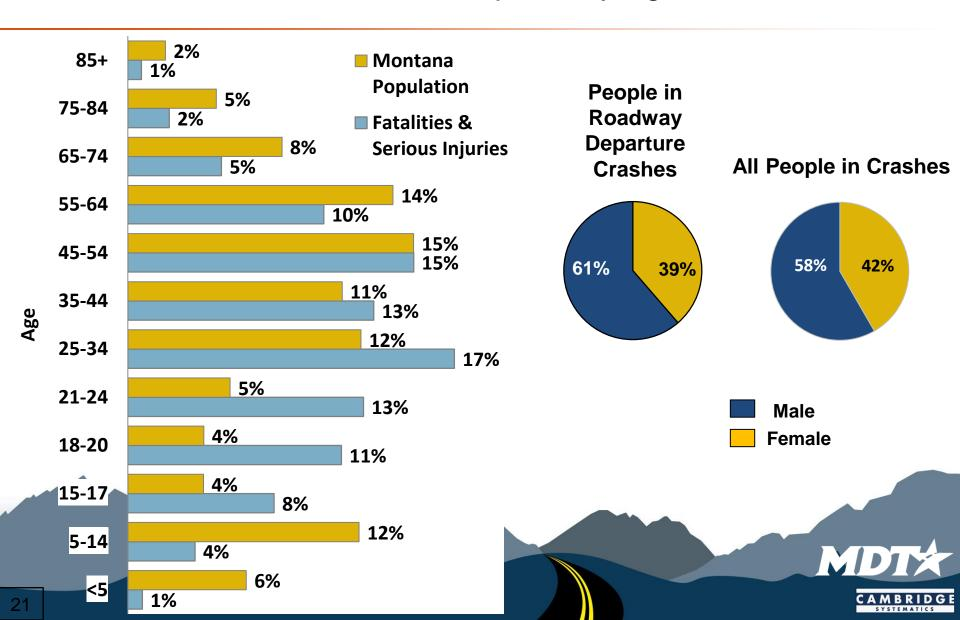


- Fatalities and Serious Injuries by Time of Day and Day of Week -

Time of Day	Monday	Tuesday	Wednesday	Thursday	Friday	Saturday	Sunday
12a-3a	115	95	116	112	125	314	253
<b>3</b> a-6a	44	68	66	62	79	165	176
6a-9a	122	104	117	108	142	118	110
9a-12p	125	121	133	112	100	157	134
12p-3p	162	128	127	125	174	227	214
3р-6р	193	189	195	184	197	270	273
6р-9р	172	160	181	162	228	255	196
9p-12a	122	100	151	124	237	228	131

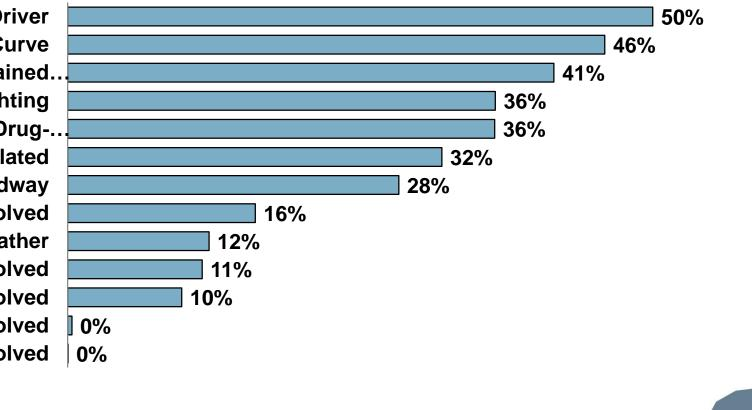


- Fatalities and Serious Injuries by Age and Sex -



- Fatalities and Serious Injuries by Top Behavioral and Environmental Risk Factors -

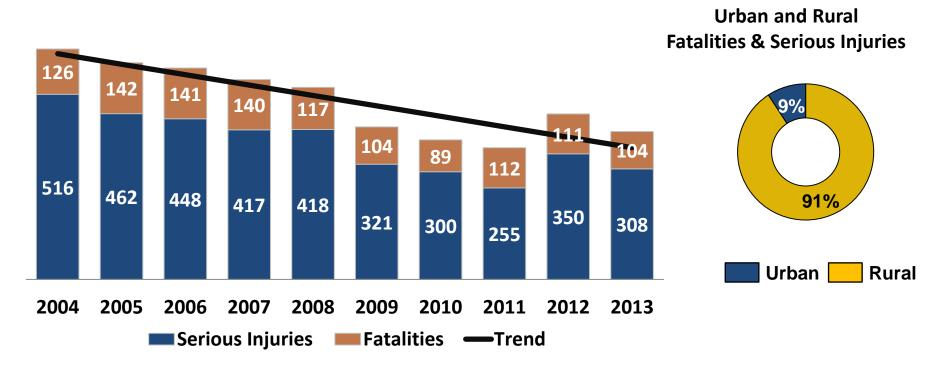
**Distracted Driver Horizontal Curve** Unrestrained... **Adverse Lighting** Alcohol- or Drug-... **Speed-Related Adverse Roadway** Young Driver Involved **Adverse Weather Motorcyclist Involved Older Driver Involved** Pedestrian Involved **Bicyclist Involved** 



#### **Discussion Group 2: Occupant Protection**

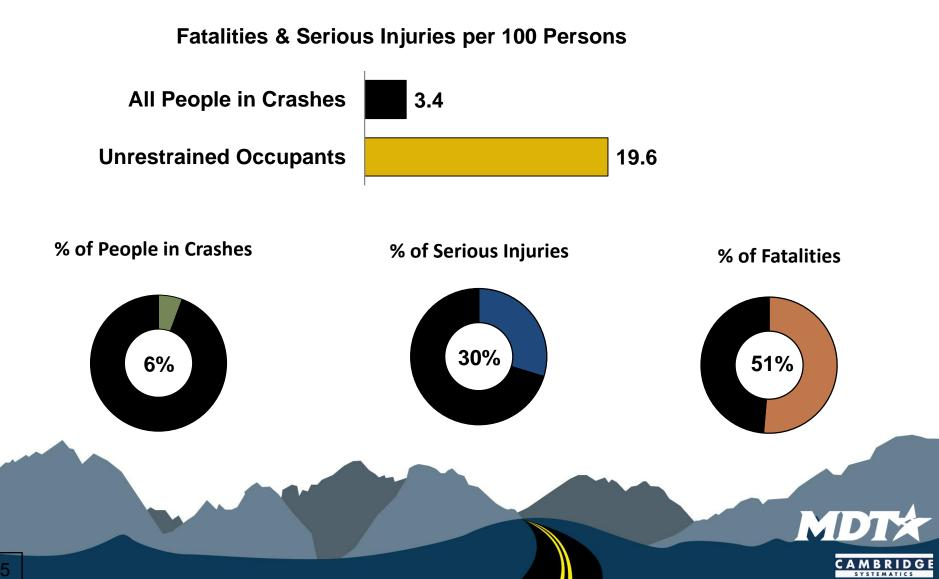


- Problem Overview (2004 through 2013) -

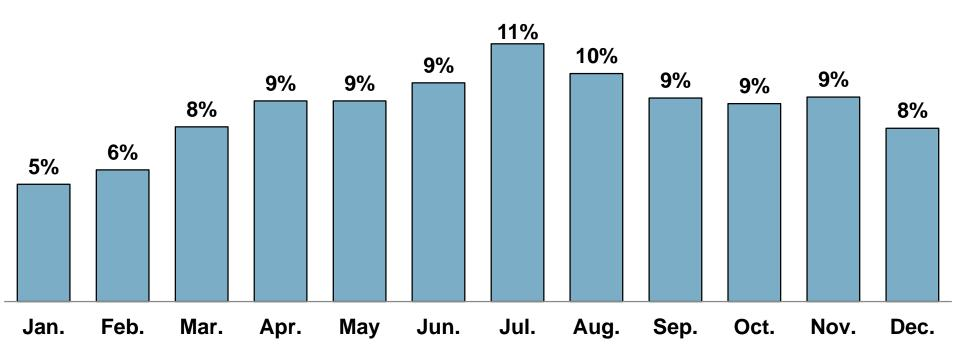




- Crash Severity -

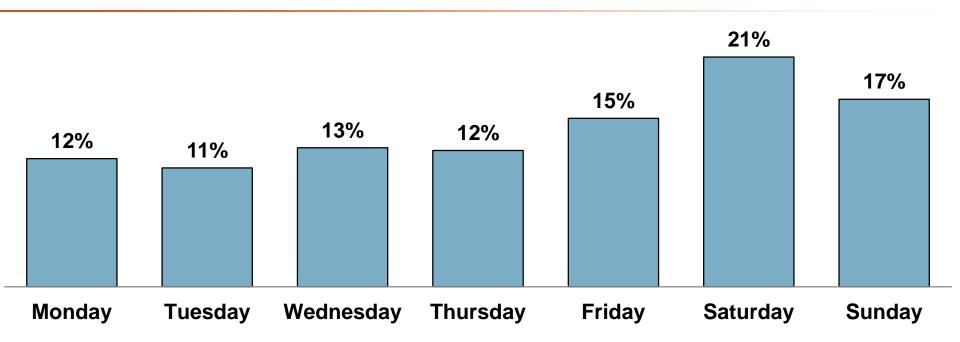


- Fatalities and Serious Injuries by Month -



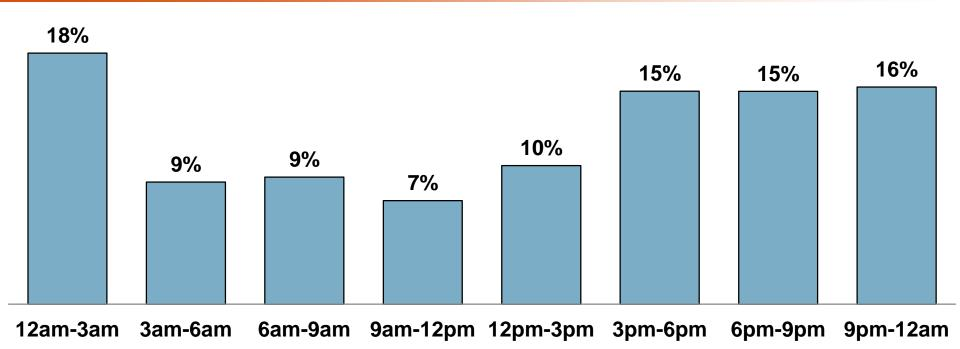


- Fatalities and Serious Injuries by Day of Week -





- Fatalities and Serious Injuries by Time of Day -



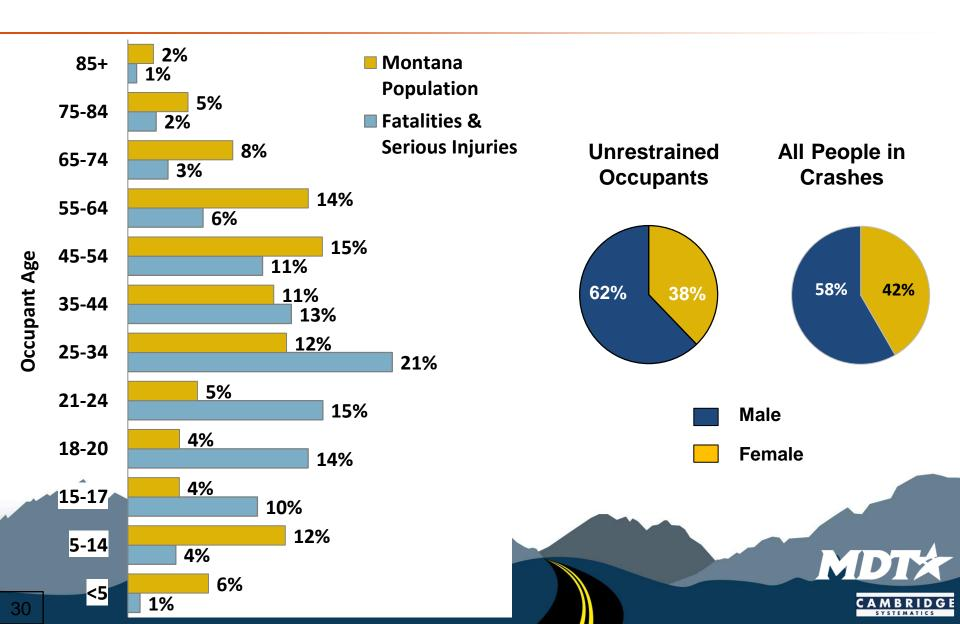


- Fatalities and Serious Injuries by Time of Day and Day of Week -

Time of Day	Monday	Tuesday	Wednesday	Thursday	Friday	Saturday	Sunday
12am-3am	82	68	97	89	115	254	198
3am-6am	30	41	36	44	38	118	132
6am-9am	65	53	77	53	81	66	62
9am-12pm	65	46	52	52	42	60	55
12pm-3pm	69	58	55	63	74	97	82
3pm-6pm	84	117	92	131	115	121	106
6pm-9pm	90	83	109	93	129	145	116
9pm-12am	91	68	107	88	163	172	92

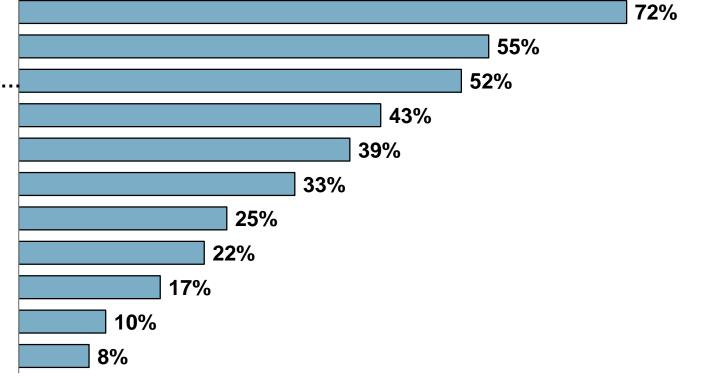


- Fatalities and Serious Injuries by Age and Gender -



- Fatalities and Serious Injuries by Top Behavioral and Environmental Risk Factors -

**Roadway Departure Distracted Driver** Alcohol- or Drug-... **Adverse Lighting Horizontal Curve Speed-Related Adverse Roadway** Young Driver Involved Intersection-Related **Adverse Weather Older Driver Involved** 



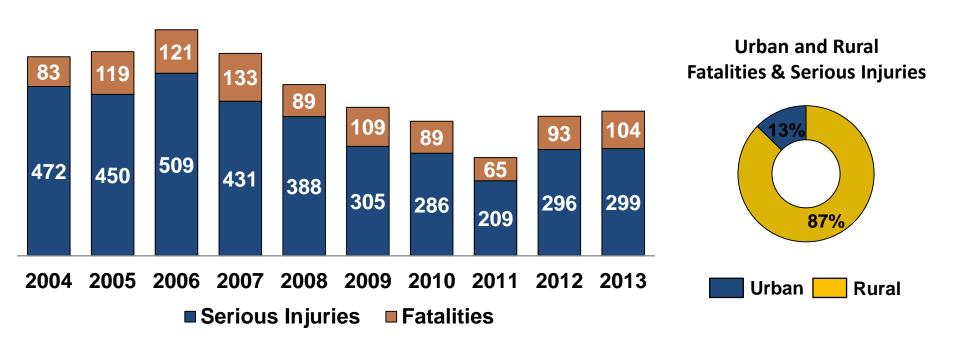


#### **Discussion Group 3: Impaired Driving**



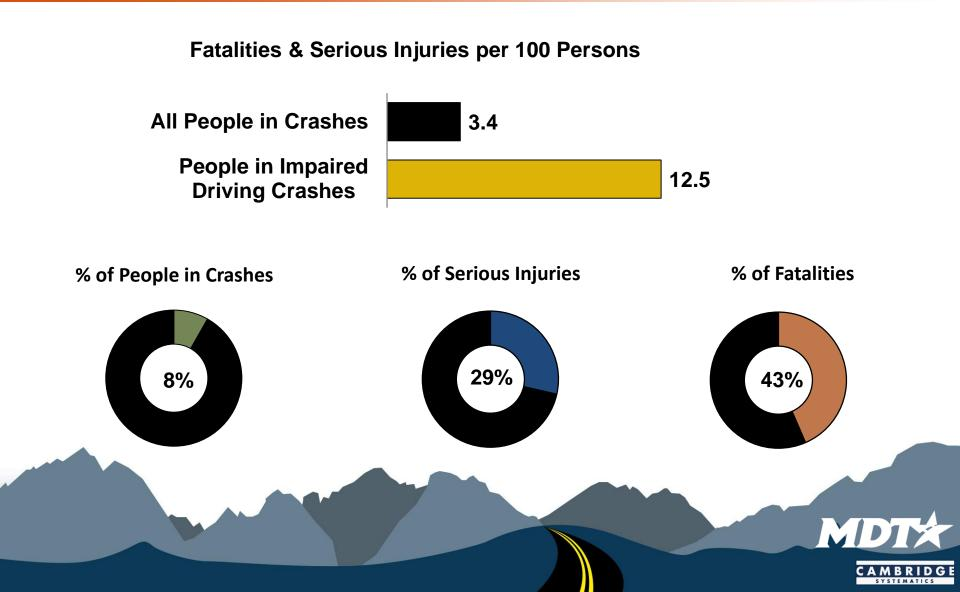
### Impaired Driving Crashes (Alcohol &/or Drugs)

- Problem Overview (2004 through 2013) -



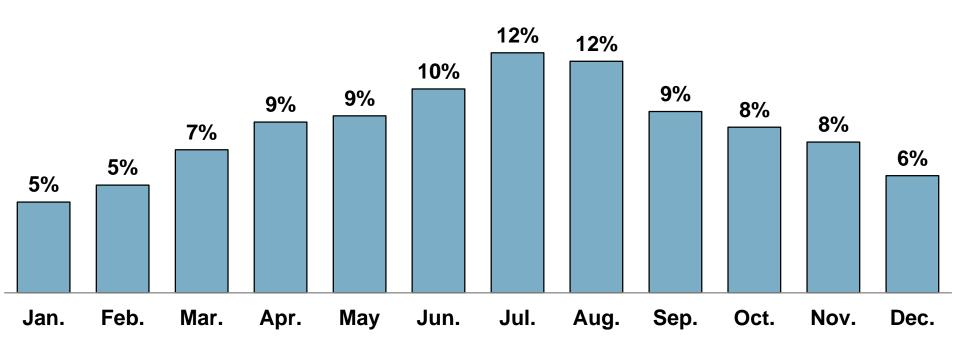


#### Impaired Driving Crashes (Alcohol &/or Drugs) - Crash Severity -



### Impaired Driving Crashes (Alcohol &/ or Drugs)

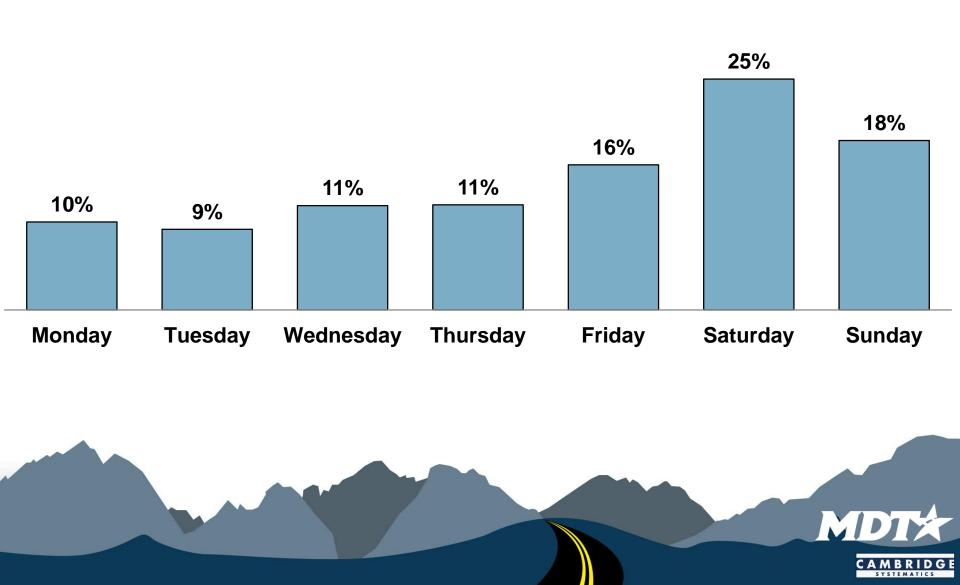
- Fatalities and Serious Injuries by Month -





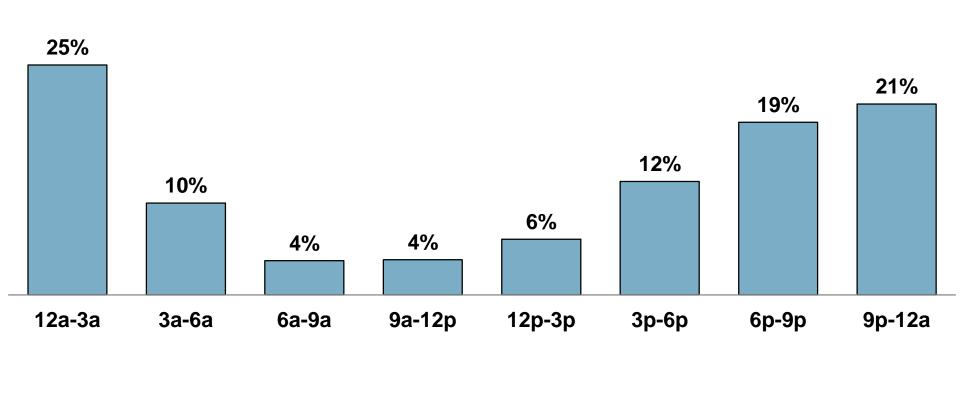
### Impaired Driving Crashes (Alcohol &/ or Drugs)

- Fatalities and Serious Injuries by Day of Week -



# Impaired Driving Crashes (Alcohol &/or Drugs)

- Fatalities and Serious Injuries by Time of Day -





# Impaired Driving Crashes (Alcohol &/or Drugs)

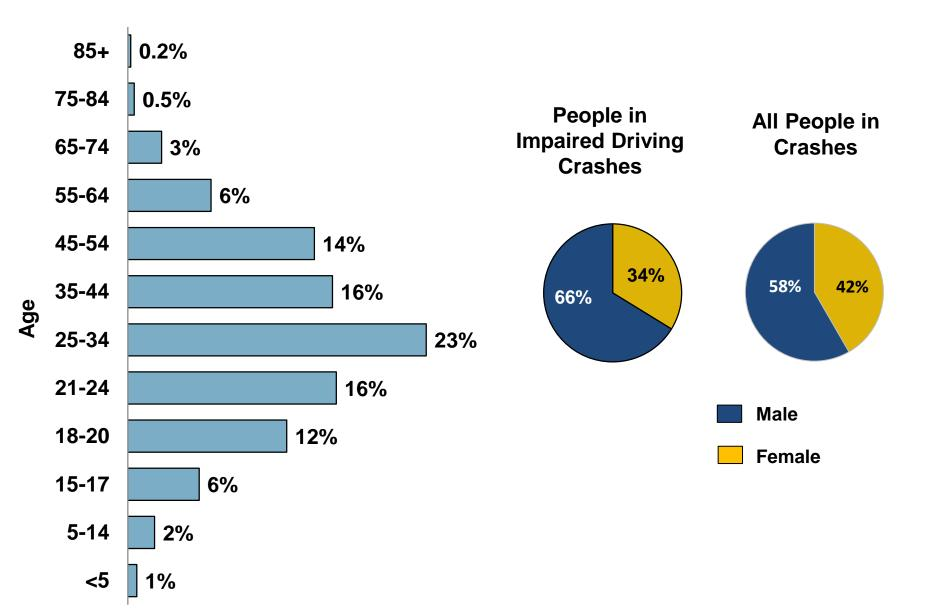
- Fatalities and Serious Injuries by Time of Day and Day of Week -

Time of Day	Monday	Tuesday	Wednesday	Thursday	Friday	Saturday	Sunday
12a-3a	92	99	110	113	125	350	269
3a-6a	25	34	44	43	42	137	137
6a-9a	7	10	26	18	33	47	31
9a-12p	26	10	18	21	19	44	39
12p-3p	28	20	34	34	48	61	55
3р-6р	47	57	66	85	93	121	102
6р-9р	115	84	107	105	156	182	120
9p-12a	103	92	120	110	215	221	100



## Impaired Driving Crashes (Alcohol &/or Drugs)

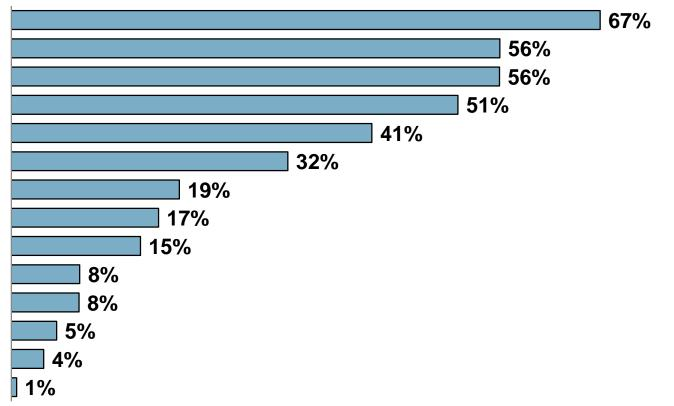
- Fatalities and Serious Injuries by Age and Sex -



## Impaired Driving Crashes (Alcohol or Drugs)

- Fatalities and Serious Injuries by Top Behavioral and Environmental Risk Factors -

**Roadway Departure Distracted Driver Unrestrained Occupant Adverse Lighting Horizontal Curve Speed-Related Adverse Roadway** Intersection-Related Young Driver Involved **Adverse Weather Motorcyclist Involved Older Driver Involved** Pedestrian Involved **Bicyclist Involved** 

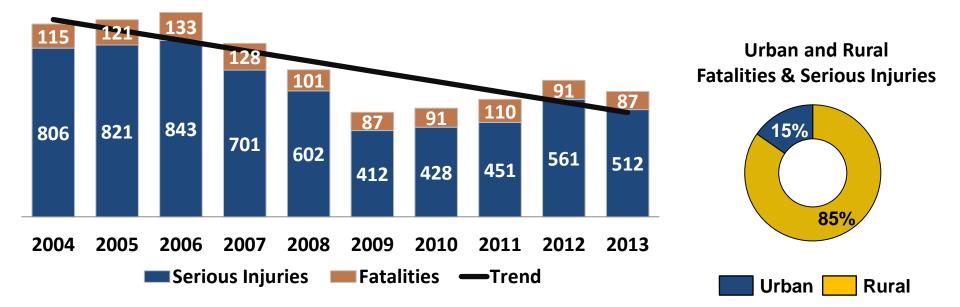




### **Discussion Group 4: Distracted Driving**

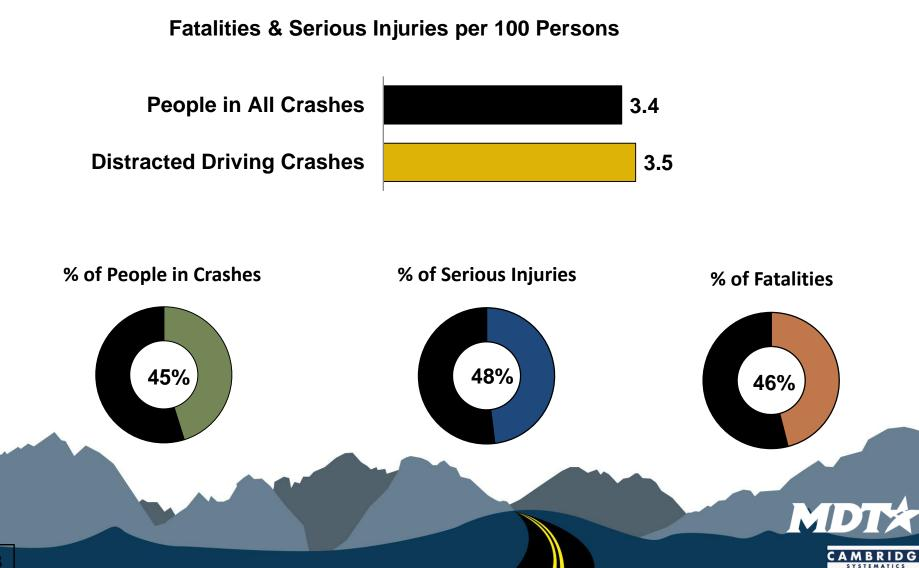


- Problem Overview (2004 through 2013) -

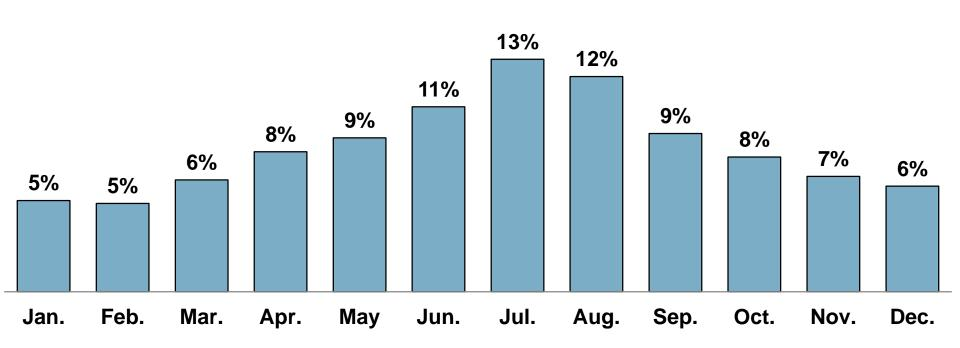




- Crash Severity -

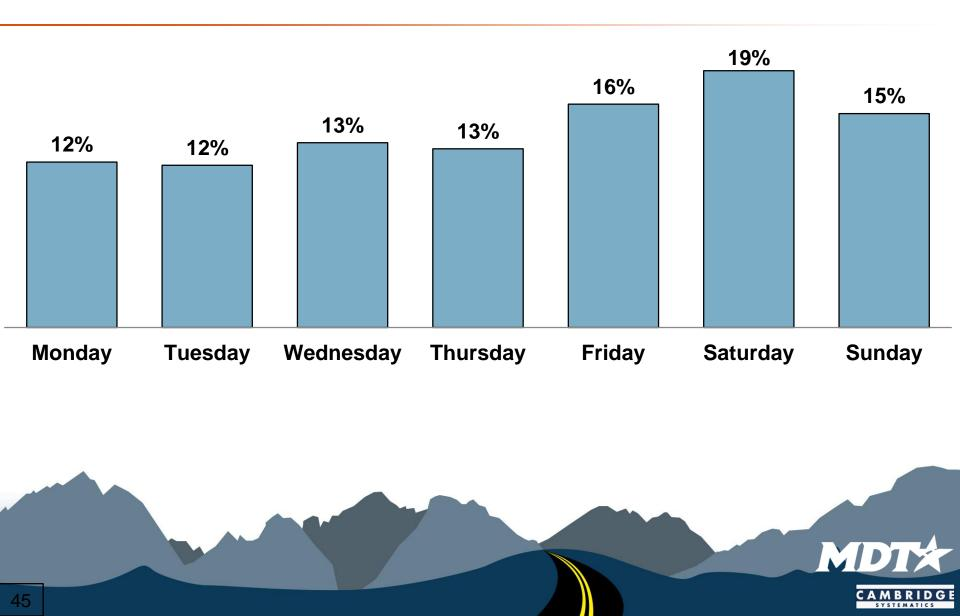


- Fatalities and Serious Injuries by Month -

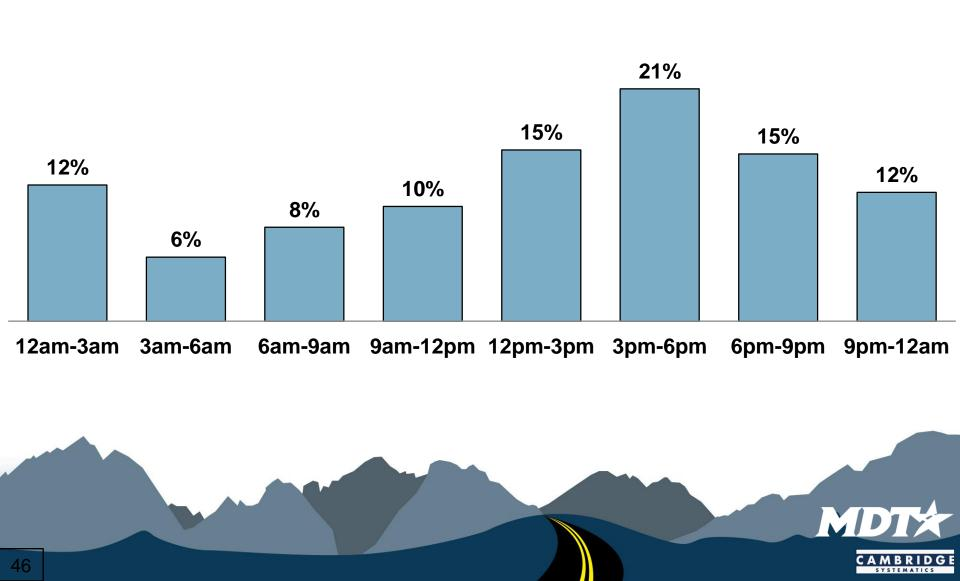




- Fatalities and Serious Injuries by Day of Week -



- Fatalities and Serious Injuries by Time of Day -

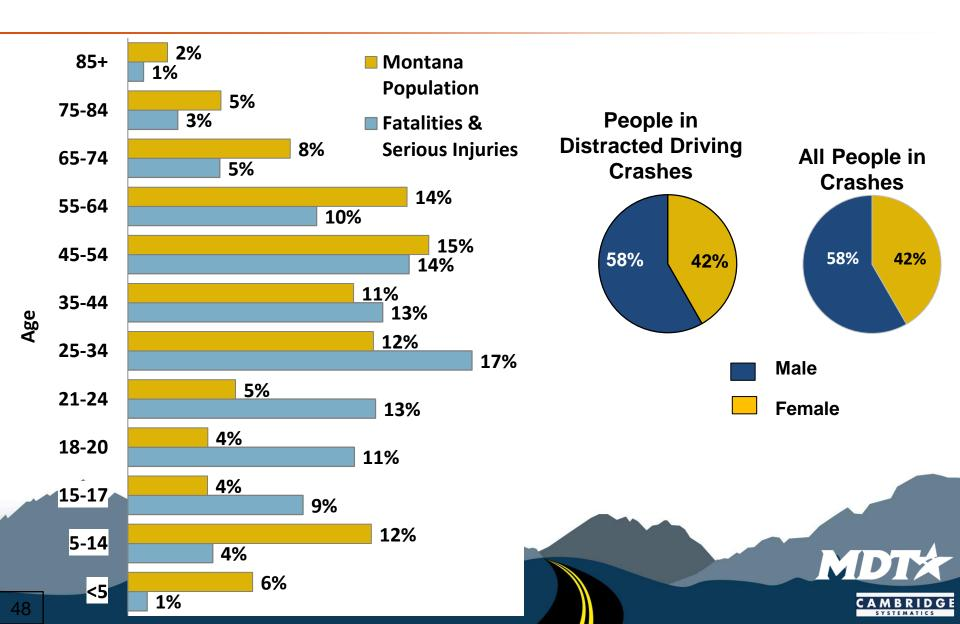


- Fatalities and Serious Injuries by Time of Day and Day of Week -

Time of Day	Monday	Tuesday	Wednesday	Thursday	Friday	Saturday	Sunday
12am-3am	93	72	75	96	107	236	206
3am-6am	23	37	43	51	35	109	118
6am-9am	96	95	99	93	103	71	53
9am-12pm	92	95	117	97	104	136	104
12pm-3pm	146	125	143	142	183	189	184
3pm-6pm	182	235	200	226	246	217	204
6pm-9pm	156	111	165	134	174	204	142
9pm-12am	72	73	119	90	209	173	101



- Fatalities and Serious Injuries by Age and Gender -



- Fatalities and Serious Injuries by Top Behavioral and Environmental Risk Factors -

**Roadway Departure Unrestrained Occupant Alcohol- or Drug-Related Horizontal Curve Adverse Lighting Speed-Related** Intersection-Related Young Driver Involved **Adverse Roadway Older Driver Involved Motorcyclist Involved Adverse Weather Pedestrian Involved Bicyclist Involved** 

