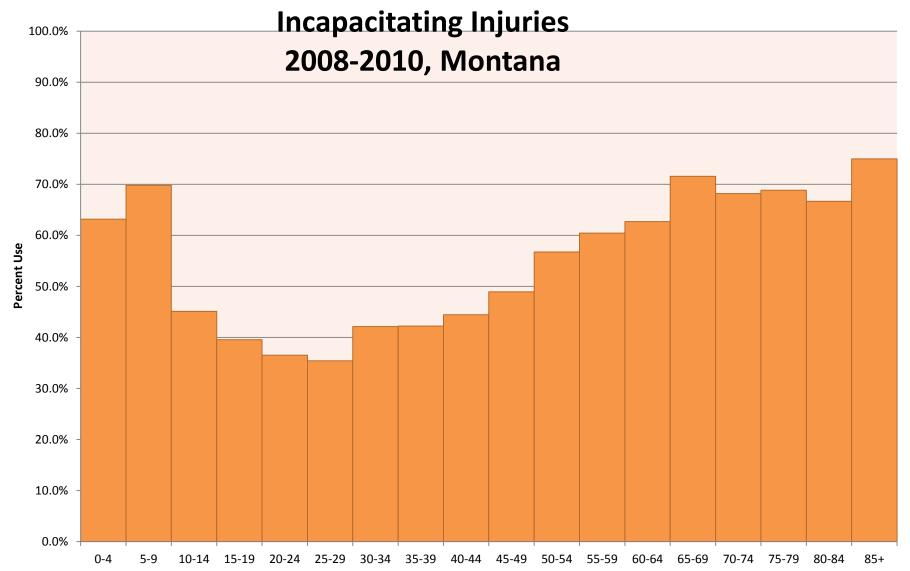
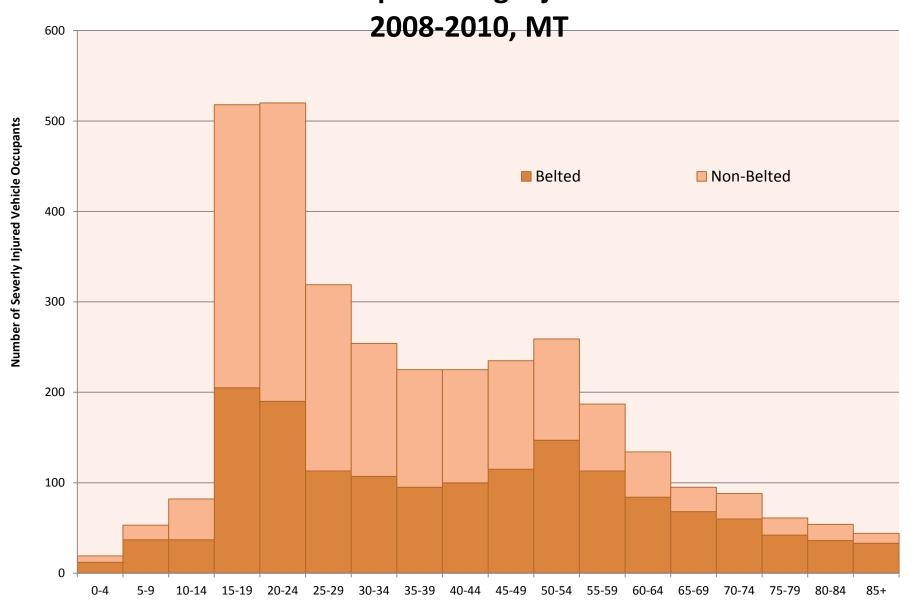
Annual Transportation Safety Planning Meeting SEAT BELT EMPHASIS AREA

June 8, 2011

Restraint Use by Occupant Age for Fatal &

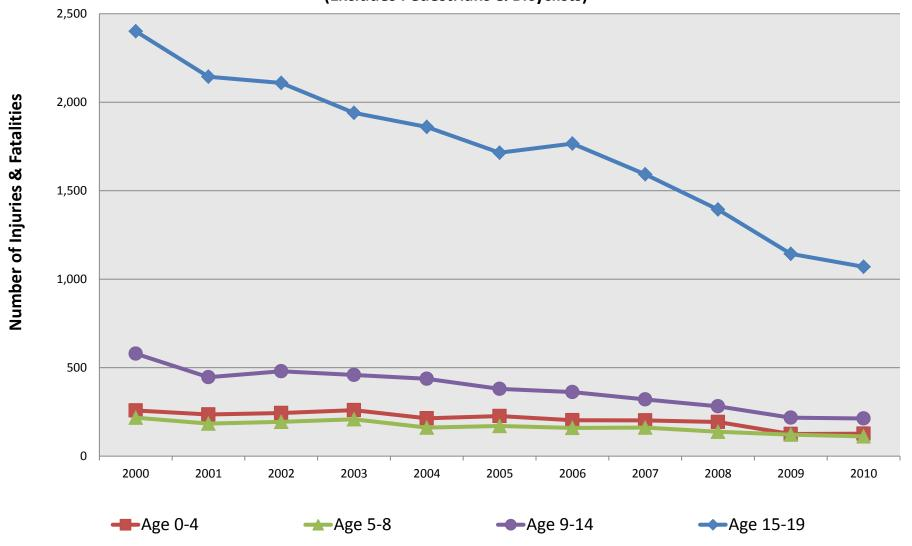


Restraint Use by Occupant Age for Fatal & Incapacitating Injuries

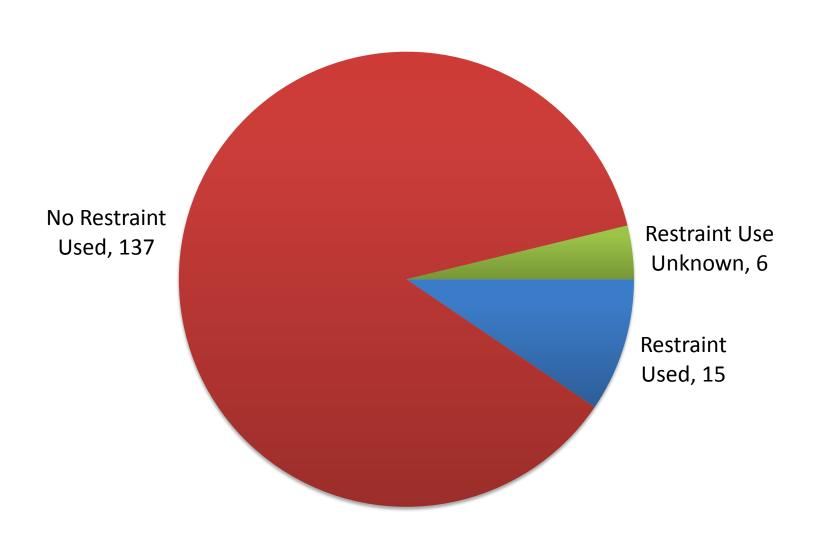


Young Person Injuries & Fatalities, 2000-2010, MT

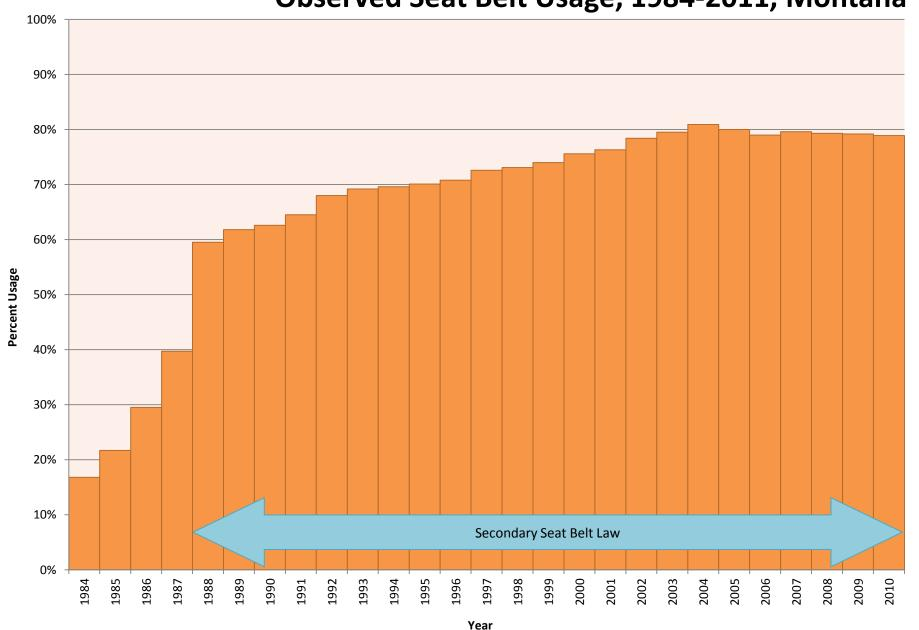
(Excludes Pedestrians & Bicyclists)



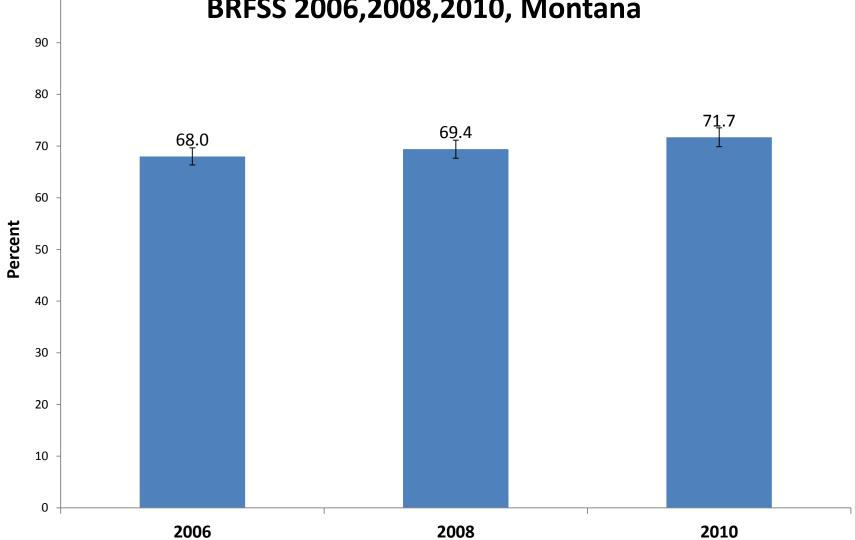
Native American Fatalities by Restraint Use, 2006-2010, Montana



Observed Seat Belt Usage, 1984-2011, Montana

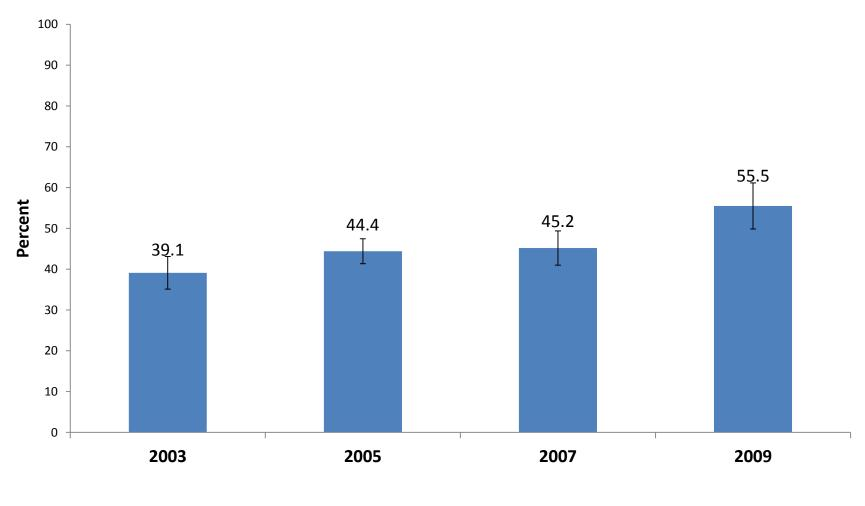




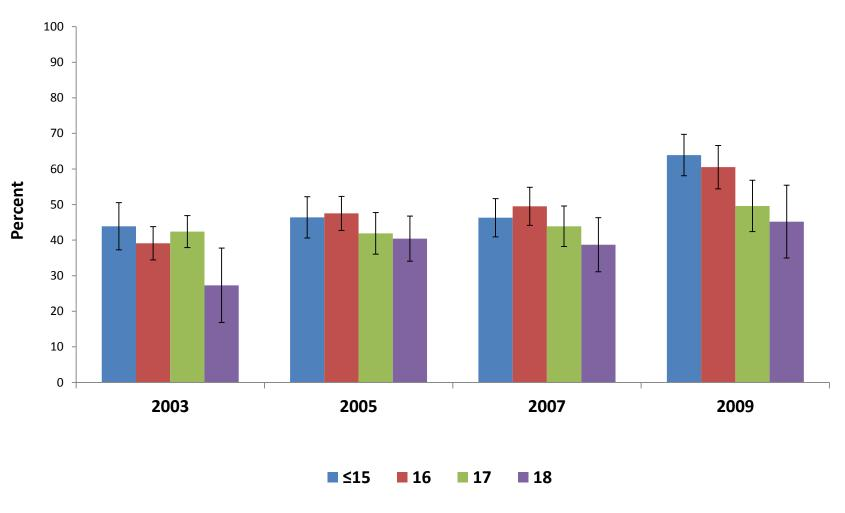


100

Percent of high school students who always wear their seat belt, YRBS 2003, 2005, 2007, 2009, Montana



Percent of high school students who report always wearing their seatbelt by age, YRBS 2003, 2005, 2007, 2009, MT



Youth Risk Behavioral Survey (YRBS)

Survey Year

MT Occupational Injury and Illness Data, 2009

Non-Fatal Injury / Illness

4580 Incidents

100 Transportation-Related (2%)

Fatal Injury / Illness

52 Deaths

23 Transportation-related (44%)

Populations at highest risk for low seat belt use

- Ages 15 29
- Males
- Native American

Financial Burden on MT

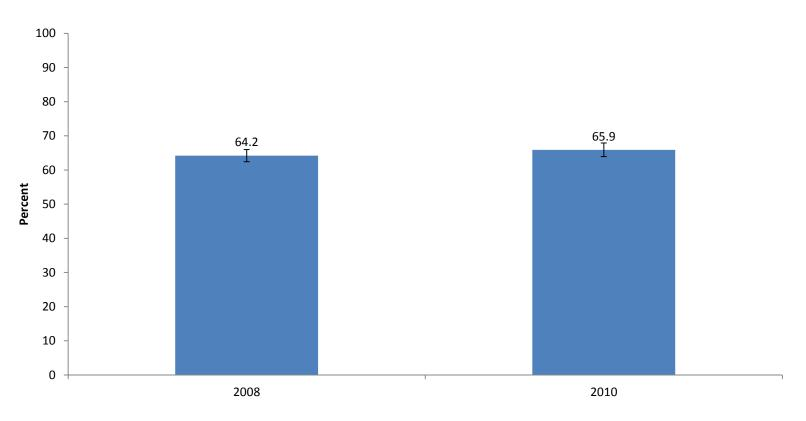
 Montana spent \$36.7 million on direct health care costs for unbelted patients in 2006

 CDC estimates \$205 million is spent on crashrelated death costs in MT annually (based on 2005 data)

So what works?

- Seat Belt Laws
 - Primary for all
 - Booster seat law
- Graduating Drivers License Laws
- Enforcement
- Education

Percent of adults that report they would support a primary seat belt law, BRFSS, 2008, 2010, Montana



Take Home Message

- MT's fatality rate is 1.78 times higher than the US for motor vehicle crashes per 100M VMT.
 - Source: NHTSA 2009 Traffic Safety Facts, Early Edition
- 67% of all MVC occupant fatalities in MT are unrestrained.
 - Source: MDT Problem Identification, 2010 Data
- 75 lives were saved in MT by people properly using restraints. 38 more lives would have been saved if MT's fatalities had all used restraints.
 - Source: NHTSA Traffic Safety Facts, Crash Stats Sheet, 2009 Data (DOT HS 811 383)

Final Considerations

Seat Belts:

- Reduce serious injuries and deaths in crashes by 50%. Air bags provide added protection, but are not a substitute for seat belts in a crash.
- Are used more in states that have primary enforcement laws (88%) than those states that do not have them (79%).