
Risky Driving

and your teens...



Fran Penner-Ray
OPI Traffic Education

2011 Annual Highway Safety Meeting

Where:

Gateway Center, Helena, MT



2010 Young Driver Crash Highlights

	2009	2010	% Change
Fatalities	41	39	-4.9%
Injuries	2,153	1,954	-9.2%
Severe Injuries	339	257	-24.2%
Fatal Crashes	40	27	-32.5%
Injury Crashes	1,435	1,321	-7.9%
Property Damage Only Crashes	3,795	3,399	-10.4%
Alcohol-Related Fatalities	14	14	-
Unbelted Fatalities	19	20	+5.3%

Young driver (age 15-19) may not have been at fault & young driver may not have suffered injury.

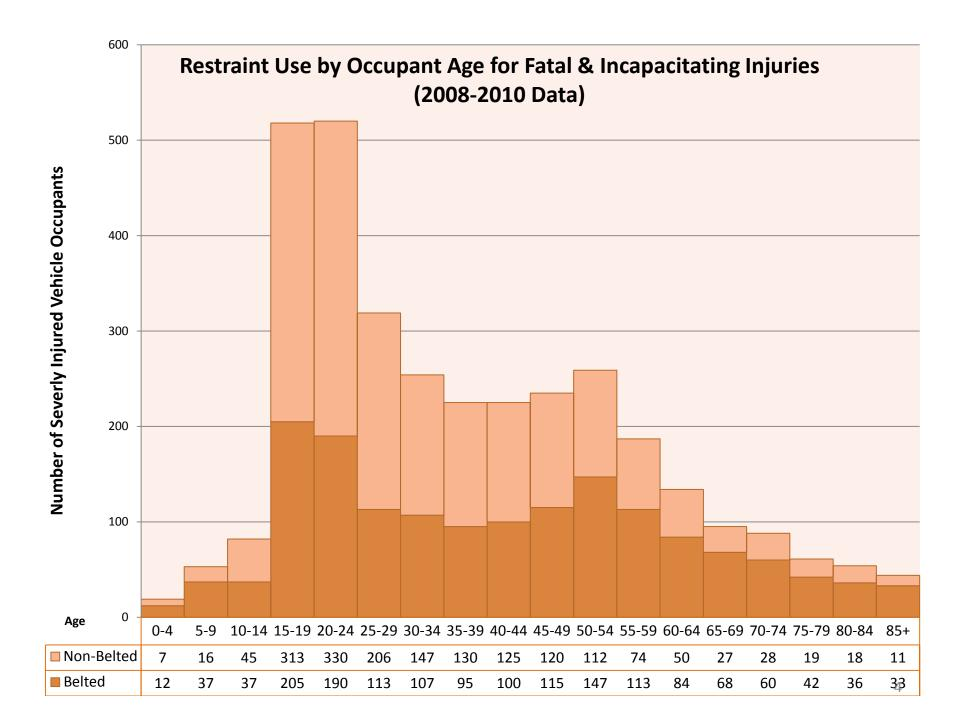
What are the Risks?

- Inexperience
- Speed
- Distractions
- Fatigue
- Alcohol is involved in about 16% of fatal crashes involving 16 and 17 year-old-drivers

These factors cause crashes – But what Kills?

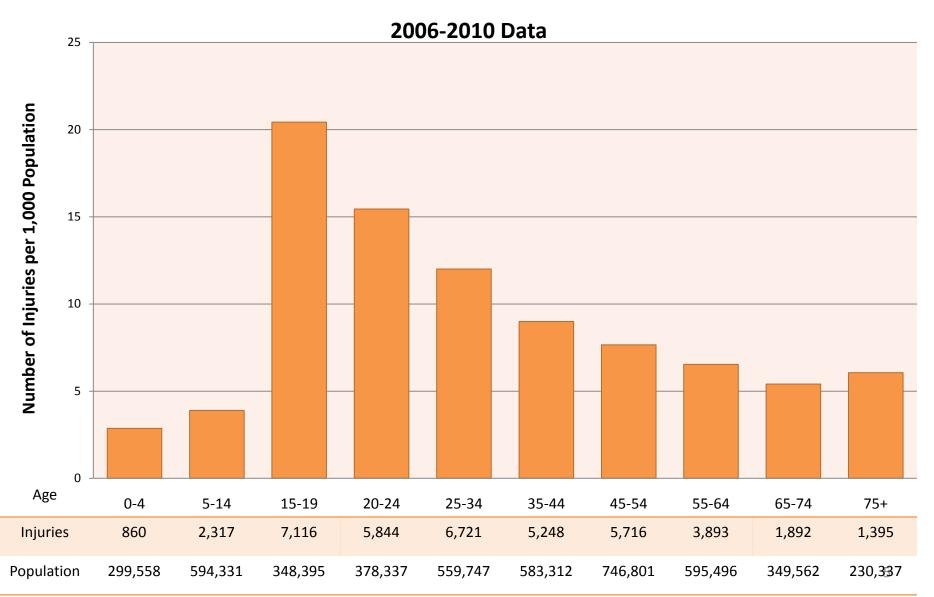
Lack of Seat Belt Use





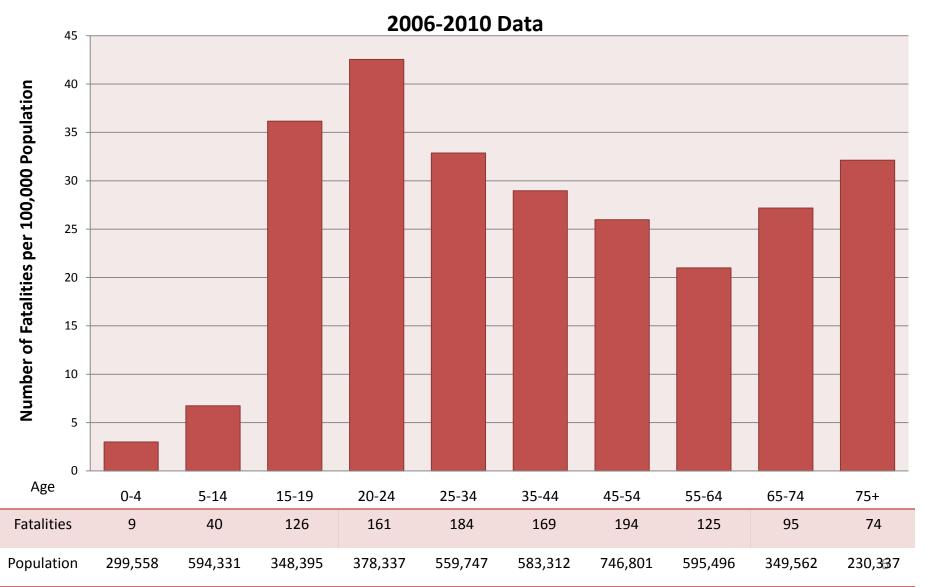
Injuries by Age in Crashes

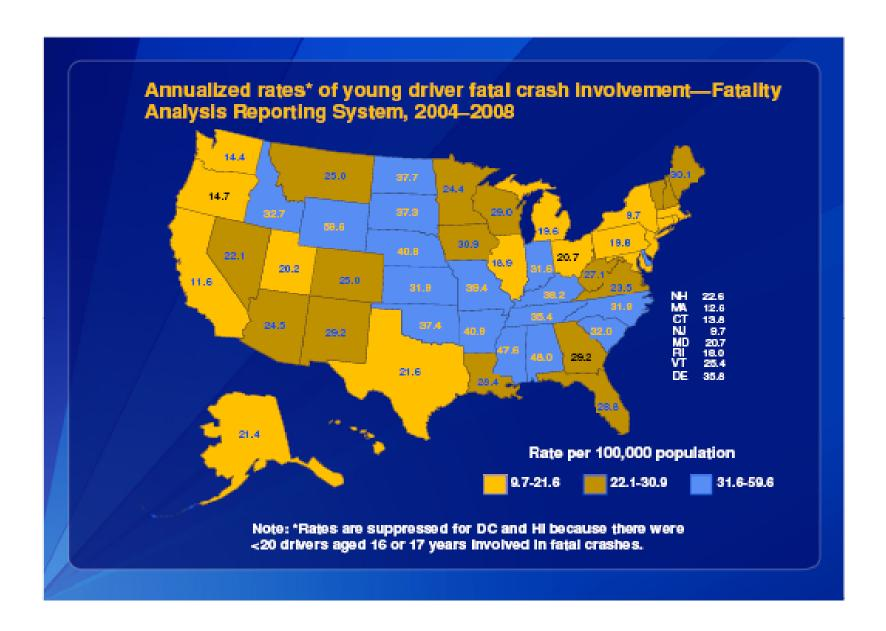
(per 1,000 population)



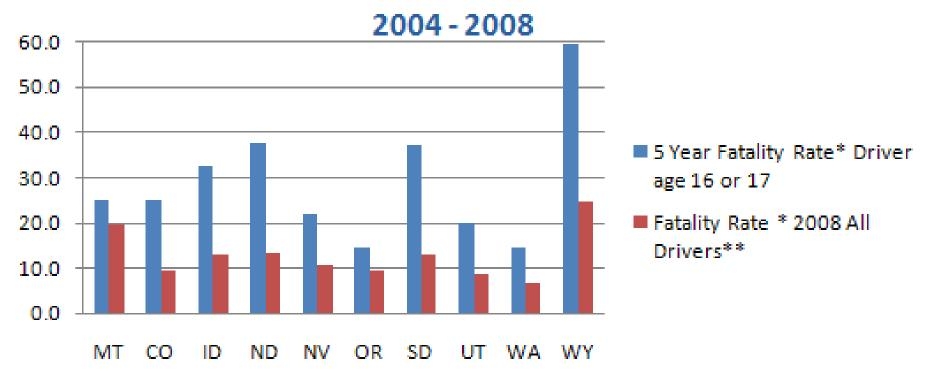
Fatalities by Age in Crashes

(per 100,000 Population)





Drivers age 16 and 17 Fatal Crash Rates

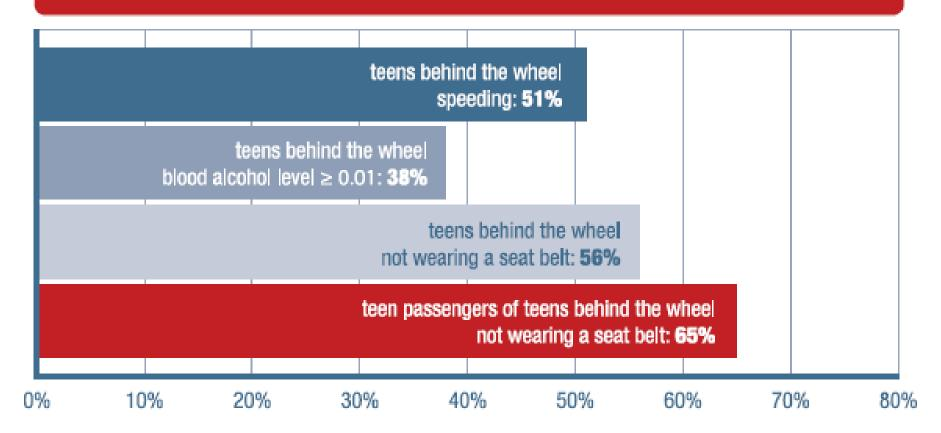


MMRW Oct 2010

* Per 100,000 population in group

** Drivers of passenger vehicles

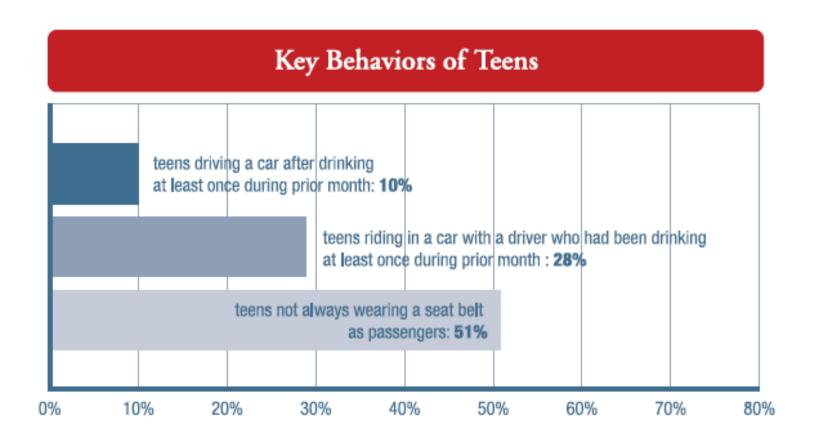
Key Behaviors of Teens Fatally Injured in Crashes



Miles to go

Establishing Benchmarks for Teen Driver Safety

2010 Children's Hospital of Philadelphia Research Institute and State Farm Insurance

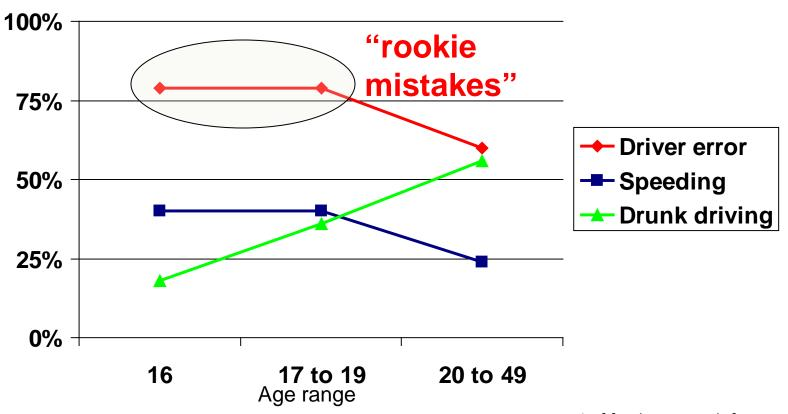


Miles to go

Establishing Benchmarks for Teen Driver Safety

2011 Children's Hospital of Philadelphia Research Institute and State Farm Insurance

Driver Error and SpeedWhat causes crashes?

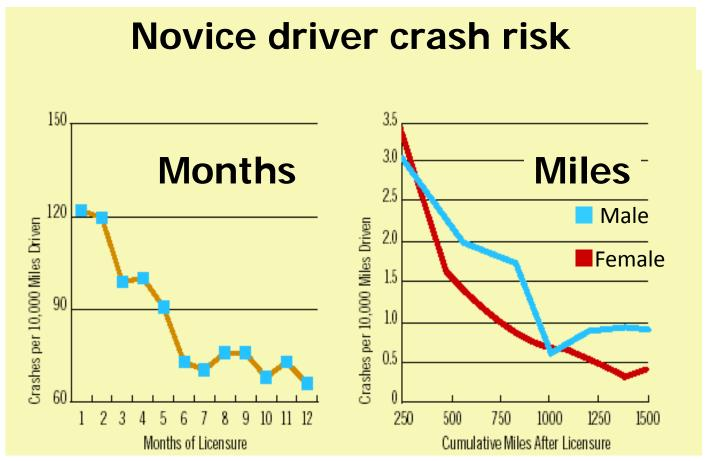


Units: % of fatal cases with factor present.

Source: Williams, et. al. Journal of Public Health Policy, 16: 3 (1995)

Inexperience - Risk to Teen Drivers

1st 6 months or 1000 miles of driving



Source: Mayhew, 2002; McCartt et al, 2001



Montana's Graduated Driver License Law 2006

Step 1 – Instruction Permit/Learner License

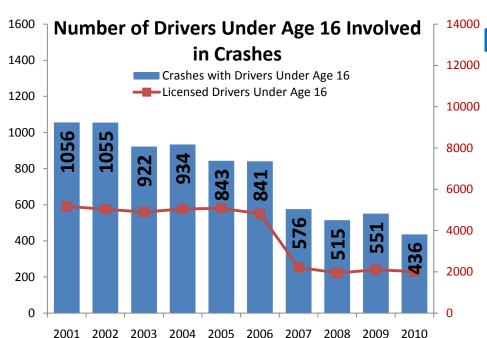
Requires 6 months and 50 hours of supervised driving practice with parent/guardian. Seatbelts required

Step 2 – GDL Restricted License

Limits teen passengers and night time driving Requires seat belts for everyone – all the time

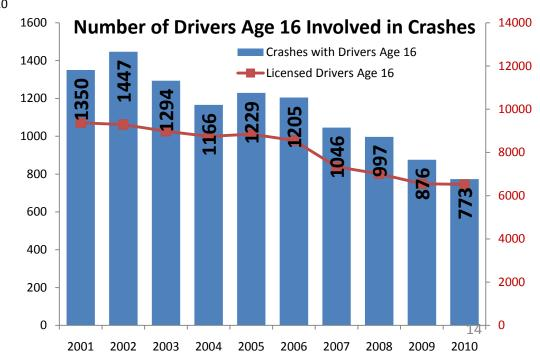
Step 3 – Full Privilege Driver License

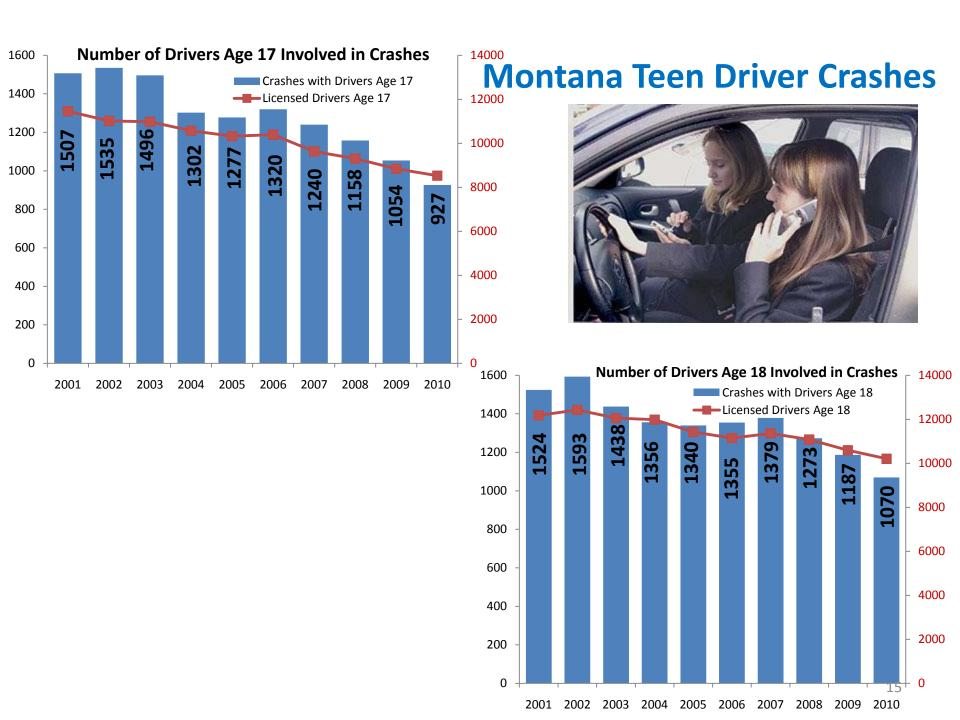
After one year of GDL restrictions or age 18

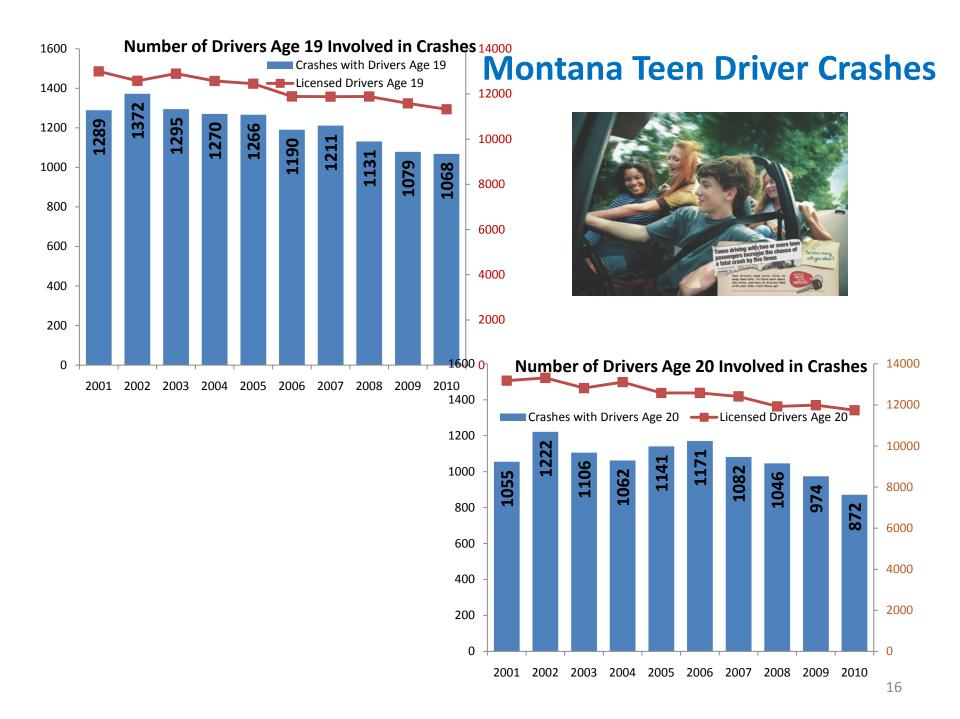


Montana Teen Driver Crashes









Strategies **Engineering - Education - Enforcement**

- GDL Parent Involvement
- Affordable Accessible Driver Education
- Seat belt use
- Speed Control
- Vigorous Enforcement Underage Drinking laws

Alcohol and Impaired Driving

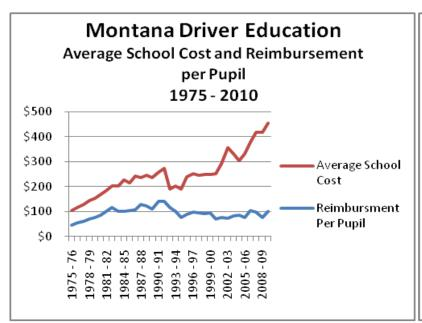
Alcohol is involved in about 16 percent of fatal crashes involving 16 and 17 year old drivers.

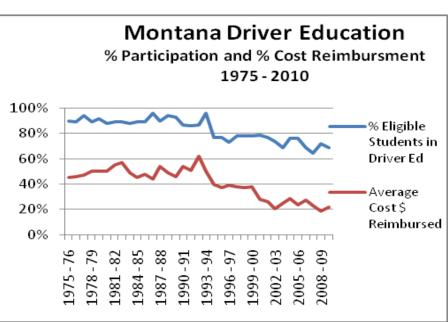


The 2009 Youth Risk Behavior Survey found in Montana High Schools teens reported:

- 28.8% Rode in a car driven by someone who had been drinking alcohol during the past 30 days
- 13.5% Drove a car when they had been drinking alcohol during the past 30 days.

Affordable Accessible Driver Education





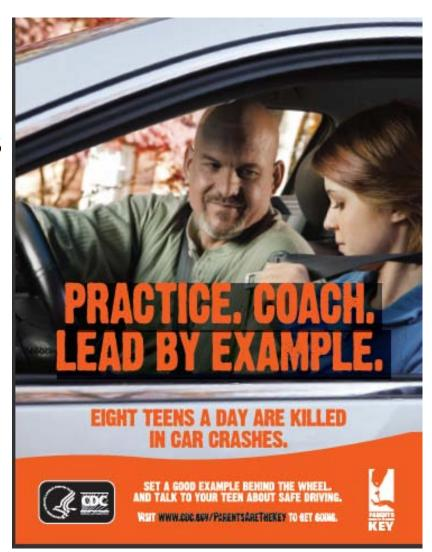
CDC Motor Vehicle Injury Prevention:

A Winnable Battle

Motor vehicle crashes are the No. 1 cause of death for teens in the U.S.

Miles to Go: Facts

- •Deaths of teens behind the wheel and their peer passengers account for 24% of total teen deaths from any cause.
- •Motor Vehicle crashes end more teen lives than cancer, homicide and suicide combined.



Next Steps?

Research - Data - Communication - Education

