

2019 Annual Transportation Safety Planning Meeting

CHSP Overview

October 30, 2019 Helena, MT

Lynn Zanto, Administrator Rail, Transit & Planning Division Montana Department of Transportation

Comprehensive Highway Safety Plan








CHSP Overview

- Vision & Goal
- Federal Requirements
- 2018 Crash Data
- Next Steps



- Developed in 2006
- Implemented in 2007
- Amended in 2010
- Updated in 2015

Montana Comprehensive Highway Safety Plan 2015-2020



Federal Requirements

- Data Driven
 - Continued Coordination
 - Safety Performance Measures
 - Reduce the number of fatalities
 - Reduce the number of serious injuries
 - Reduce the fatality rate*
 - Reduce serious injury rate*
 - Reduce the number of non-motorized fatalities & serious injuries
 - Consistent targets between HSIP & HSP
 - Report, track, and evaluation process
 - Update CHSP every 5 years

* per 100 million Vehicle Miles Traveled

Montana Comprehensive Highway Safety Plan

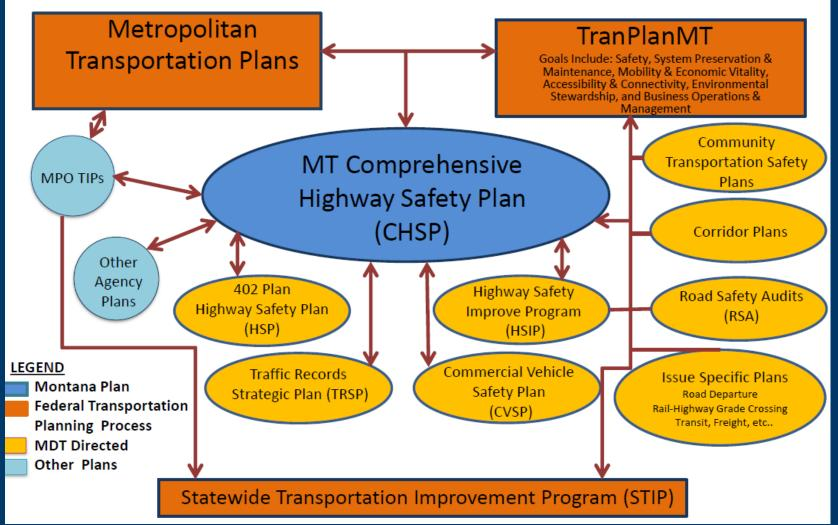
Safety Performance Targets

Performance Measures	2020 Target 5-Year Average
Number of Fatalities	182
Fatality Rate*	1.399
Number of Serious Injuries	860
Serious Injury Rate*	6.608
Number of Non-Motorized	74
Fatalities and Serious Injuries	
*Per 100 million Average Annual Vehicle Miles Traveled	

Montana Comprehensive Highway Salety Plan 2015-2020 #VisionZeroMT zero deaths | zero serious injuries

Coordination

Relationship of Montana's Safety Plan (CHSP) with Agency Safety Plans & Programs

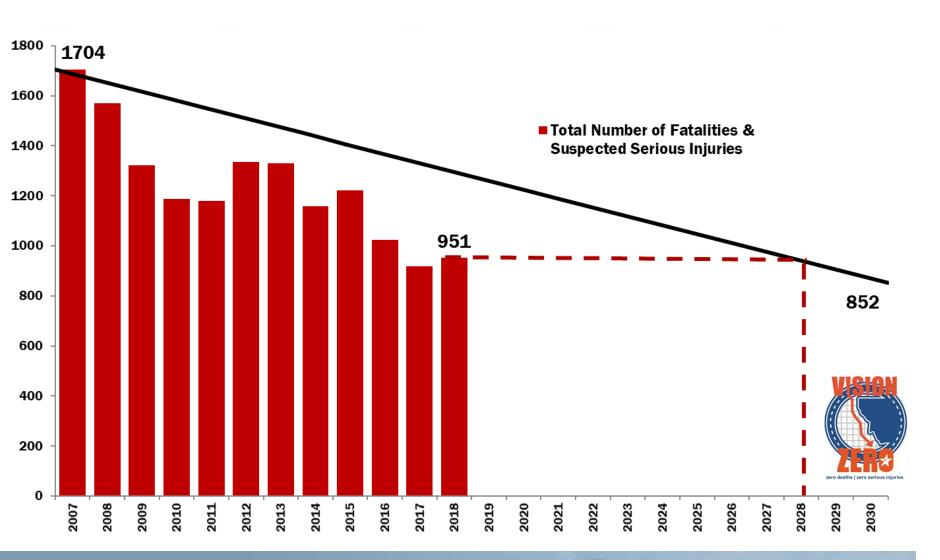


Vision Zero

The Vision for Montana is Zero-

Zero Fatalities and Zero Serious Injuries – on Montana's roadways.

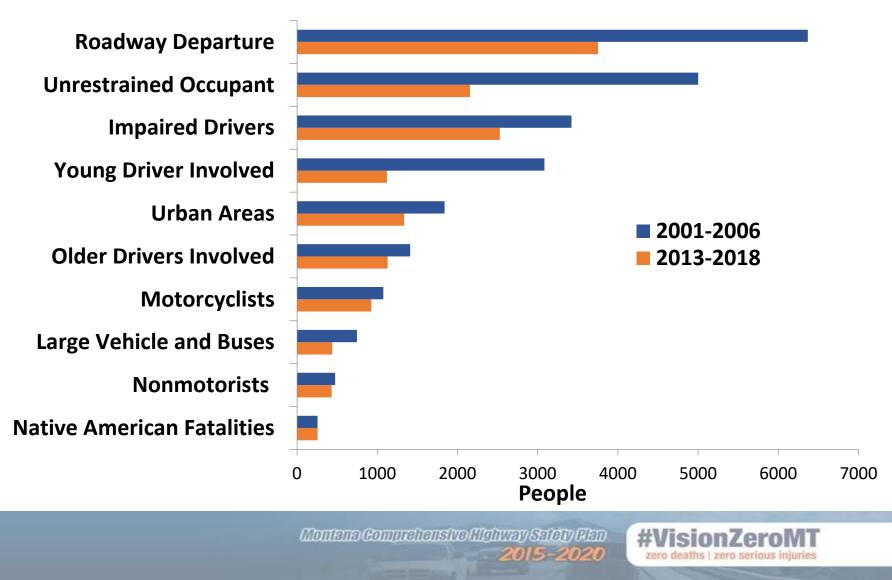
CHSP Interim Safety Goal



Montana Comprehensive/Highway Safety Plan 2015-2020 **#VisionZeroMT**

zero deaths | zero serious injuries

Fatal & Suspected Serious Injuries Associated with Key Emphasis Areas







Severe Injury = Fatality or Suspected Serious Injury

Montana Comprehensivo II dhway Salety Ran 2015-2020

#VisionZe

zero deaths | zero serious injuries

Data Retrieved 07/22/2019

Top Severe Injury

Crash Factors

2016-2018 Average

77% Rural
49% Friday – Sunday
46% June – September
32% Nighttime

#VisionZe

zero deaths | zero serious injuries

Severe Injury = Fatality or Suspected Serious Injury

Montena Comprehensivo II dhway Safety Plan 2015-2020

Data Retrieved 07/22/2019

Reduction of Fatalities & Suspected Serious Injuries

56%

During the life of the

CHSP

2007 & 2018

Montana Comprehensive/Hybriday Selety Rep 2015-2020



Next Steps

Update the CHSP
Analyze Safety Data
Consider Special Rules
Confirm Emphasis Areas & Strategies
Review & Update Implementation Process
Evaluate Progress in Reducing Severe Injuries

Comprehensive Highway Safety Plan information http://www.mdt.mt.gov/visionzero/plans/chsp.shtml

For questions or more information please contact:

Pam Langve-Davis, CHSP Manager, MDT 406-444-7646, plangvedavis@mt.gov

